

Acknowledgement

The Essential Skills Work Ready Youth Program – Workbook Series was developed by Skills/Compétences Canada, with support from the Government of Canada.

Acknowledgement is given to Bow Valley College who were instrumental in developing the content of the workbooks.

Care has been taken to use any reproduced material in accordance with Bow Valley College's Fair Dealing Guidelines and Copyright Policy and Procedures. The materials are for non-commercial use only. Any costs associated with accessing the books will be limited to cost recovery for printing and related services. Reproduction by any means, or copying of the materials without permission, is strictly prohibited.

Copyright @ Skills/Compétences Canada 2017

All rights reserved.

For more information contact:

Skills/Compétences Canada

294 Albert Street, Suite 201 | Ottawa, Ontario | K1P 6E6 Fax: (613) 691-1404 | Toll Free: 1 (877) 754-5226

https://skillscompetencescanada.com/en/

This document is distributed by Skills/Compétences Canada

NUMERACY

Use the table of contents to navigate through this workbook. Track your progress by putting a checkmark beside each topic you complete.

	SECTION AND TOPIC	Pg.	\checkmark
Welc	ome; Story of Essential Skills; Stuff You Need to Know About Numeracy	5	
ESW	23		
1	Important Info About Cookies	25	
2	Cessna	29	
3	Green Hair	33	
4	Maria is a Jet Engine Mechanic	35	
5	Hair Planning	39	
6	Lost in Space	45	
7	High Steel	47	
8	Staying Safe on the Road	55	
9	Sky Scrapers and the Price of Fame	59	
10	Tunnel Trouble	65	
11	Area and Volume	75	
12	Estimation	83	
13	The Right, Right Angle	89	
14	Stories in Blue	95	
15	Apprenticeship by the Numbers	101	
ESB	ooster!	1(07
1	Numeracy Booster - Area	109	
2	Numeracy Booster – Pythagorean Theory	113	
3	Numeracy Booster – Conversions Metric to Imperial/Imperial to Metric	117	
4	Numeracy Booster – Metric to Metric Conversion	123	
5	Numeracy Booster – Mathematical Symbols	127	
6	Numeracy Booster – Percent	129	
7	Numeracy Booster – Perimeter	133	
8	Numeracy Booster – Rounding	137	
Ansv	ver Key!	14	15
0	Matching Tasks and Skills	147	
1	Important Info About Cookies	149	
2	Cessna	151	
3	Green Hair	153	
4	Maria is a Jet Engine Mechanic	155	
5	Hair Planning	157	
6	Lost in Space	161	
7	High Steel	163	
8	Staying Safe on the Road	167	
9	Sky Scrapers and the Price of Fame	169	
10	Tunnel Trouble	173	
11	Area and Volume	177	

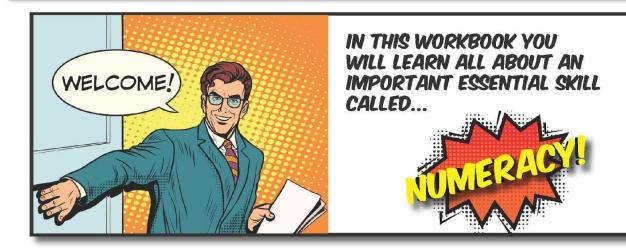
NUMERACY

12	2 Estimation		
13	13 The Right, Right Angle		
14	14 Stories in Blue		
15	15 Apprenticeship by the Numbers		
ES Assessment!			97
1	Numeracy Skill Testing Questions	199	
2	Numeracy Skill Testing Questions – Answer key	211	





WELCOME TO THE ESSENTIAL SKILLS WORK READY YOUTH PROGRAM!



Q: HOW DO I USE THIS WORKBOOK?

 Image: Start By Reviewing the information and fun facts about numeracy and essential skills located at the beginning of this workbook

 Image: Start By Reviewing the information and fun facts about numeracy and essential skills located at the beginning of this workbook

 Image: Start By Reviewing the answer skills in the "Es Booster" section of the workbook.


 Image: Start By Review the Answers in the answer key section of the workbook to check your work from the es workout section.

 Image: Start By Review the Assessment questions at the end of the workbook to get an idea of how strong your strong your



Numeracy










THE NINE ESSENTIAL SKILLS





MEASURING ESSENTIAL SKILLS (ES)

Essential skills are measured on a 5-level scale (see below). The scale describes:

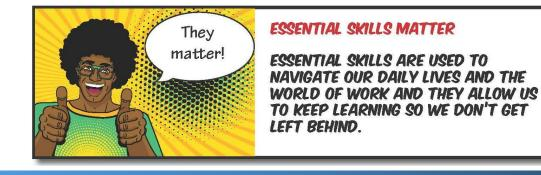
- 1. The complexity (difficulty) of an essential skills task, question, or problem.
- **2.** The proficiency (ability) of a person in completing an essential skills task, question, or problem.

THE ES MEASUREMENT SCALE

skills need work	skills are adequate			skills are strong	
Level 1	Level 2	Level 3	Level 4	Level 5	
tasks are basic			tasks are complex		

WHAT DO THE LEVELS MEAN?

- Tasks, questions, and problems at Levels 1 and 2 are less difficult than those at Levels
 3, 4 and 5.
- People with essential skills at Levels 1 and 2 need to practice, in order to make their skills stronger. When we have skills at, or above, Level 3 we have skills that are strong enough to enable us to cope with new situations and to efficiently learn academic, technical or job-specific skills.
- Employers prefer to have workers who are efficient, capable, learners because they can accurately solve problems, complete their work, learn new processes and adapt to changes on the job.
- The skills are just as important in daily life. We all need to read information, fill out documents, make decisions about how much we can spend on things we want to buy, work and communicate effectively with friends, family, teachers and employers, and use computers and other digital technologies.







GIVE IT A TRY! MATCHING TASKS AND SKILLS

Look at the list below. What skills do you think you would need, to complete each task? Write the abbreviation for any of the skills you think would be used to complete the task. One is started for you as an example. (*HINT: they all require more than one skill.*)



Task	Skill(s) Used
Find information to complete the set-up of a new iPhone	
Apply for a learners' license	
Book concert tickets	
Shop for new clothes	
Plan a weekend ski / snowboard trip	
Ask if you can use the car to go skiing	
Text your coach to say you will be late for practice, why, and how you will catch up	
Arrive at work early to learn the new customer payment system	TS6,
Use a transit schedule to get to your new job on time	

Essent	ial Skills	
RT	Reading Text	
DU	Using Documents	
N	Numeracy	Γ
W	Writing	1. Problem Solving
ОС	Oral Communication	2. Decision Making
TS	Thinking Skills	3. Critical Thinking
wwo	Working With Others	4. Planning & Organizing Tasks
DS	Digital Skills	5. Find Information
CL	Continuous Learning	6. Use Memory

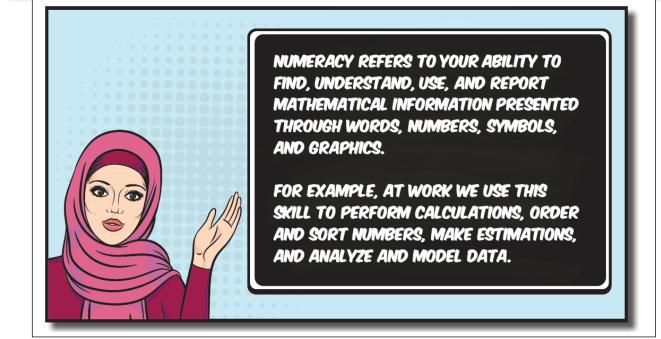








GETTING STARTED WITH NUMERACY



TYPES OF NUMERACY

1.	MEASUREMENT AND CALCULATION	Measuring and describing the physical world, such as, size, shape, length, width, height, depth
2.	MONEY MATH	Handling cash, preparing bills and making payments
3.	SCHEDULING, BUDGETING & ACCOUNTING MATH	Managing time and money, to plan and track the use of time and money and to assess the value of either
4.	DATA ANALYSIS	Analyzing numerical information
5 .	NUMERICAL ESTIMATION	Estimating anything that will result in a number



Numeracy



NUMERACY MAKES A DIFFERENCE

DID YOU KNOW, 60% OF THE MATH ADULTS DO ON A DAILY BASIS IS NUMERICAL ESTIMATION!



AT WORK

When you are working, the strength of your numeracy skills will help or hinder your ability to do a good job. When we have numeracy skills at levels 1 or 2, we are twice as likely to be unemployed as someone who has numeracy skills at levels 3, 4 or 5. We also earn more during our working lifetime, if we have the skills to solve basic mathematical problems.





AT HOME

Numeracy skills make a difference in our non-working life too. With numeracy skills at levels 1 or 2, we are less likely to be able to do the kinds of calculations that help us save money on day-to-day tasks like buying groceries, or to be able to find or negotiate the best deals on the things we may buy through financing, like cell phone plans, cars or choosing our first credit card. This means we are more likely to pay higher levels of interest and have higher levels of debt.

MEASURING NUMERACY

Just like the other essential skills, numeracy has 5 levels of complexity (difficulty). Task complexity depends on factors like the kind of information that is needed to complete the task and how serious the consequence of mistakes would be. If you test your numeracy skills, you will find that you are strongest in one of the 5 levels. This does not mean you don't have skills at other levels, but if your skills are below level 3, it means it would be a good idea to work on them.



Numeracy

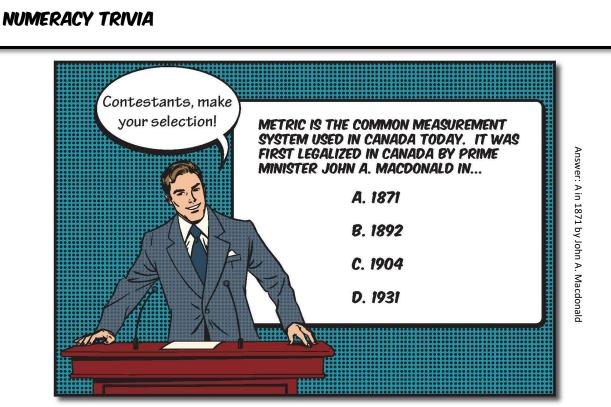


10 COOL JOBS THAT USE NUMERACY!



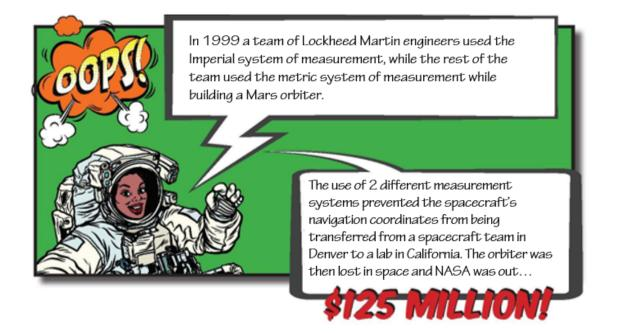






THINK NUMERACY MISTAKES AREN'T A BIG DEAL? THINK AGAIN!

Check out this story about metric confusion and a lost NASA satellite.





Numeracy

NUMERACY IN ACTION!



- Aerospace Technologists may develop and monitor schedules for aircraft maintenance and overhaul projects. ...They monitor parts delays, time requirements, equipment usage and availability. They adjust schedules to meet deadlines. (Scheduling, Budgeting and Accounting Level 3)
- 2. Heavy Equipment Mechanics analyze pressure, power, torque, compression and electrical energy readings to assess equipment performance and troubleshoot faults, e.g. analyze series of energy readings produced by computerized engine analyzers to determine the cause of electrical faults. (Data Analysis Level 3)
- **3.** Hairstylists reconcile payments and commissions received from salon owners to their financial records. (Money Math Level 2)
- **4.** Motorcycle Mechanics use geometry calculations to align wheels, chains, pulleys and sprockets. For example, they use protractors to measure steering rake angles. They may use laser levels to align wheels. They may use protractors, shims and spacers to bring chains, pulleys and sprockets into line. (Measurement & Calculation Level 3)
- **5.** Auto Service Technicians take precise measurements using specialized tools, e.g. measure mechanical parts, such as cylinder walls, brake disks and bearings using calipers, dial micrometers and plastigauge strips. (Measurement & Calculation Level 3)





NUMERACY IN ACTION!

- **6.** Cooks may schedule sequences of activities. (Scheduling, Budgeting & Accounting Level 3)
- 7. Landscape Technicians and Specialists analyze data on a number of variables such as diseases, pests and treatments in trees, shrubs, plants and lawns, outside temperatures, rainfalls and soil acidity. They interpret data to identify relationships between variables and assess the effectiveness of treatments. (Data Analysis Level 3)
- **3.** Electronic Assemblers, Fabricators, Inspectors and Testers estimate time required to complete a job in order to prepare bids. The estimate is based on past experience, the quality of products being manufactured and the labour involved. (Numerical Estimation Level 3)
- Precision Machinists may analyze performance data for tool and die sets under controlled and simulated conditions. ... For example, they may interpret pressure patterns on prototypes to determine if pressure points are causing premature wear on tool and die sets. (Data Analysis Level 3)
- **10.** Fashion designers measure the length, width and thickness and calculate the square footage of irregularly shaped fabrics to determine the number of products that can be cut from them and with what amount of waste. (Measurement & Calculation Level 3)








NUMERACY IN THE NEWS

NUMERACY IN THE WORKPLACE - AN INTERVIEW WITH MARIA, A JET ENGINE MECHANIC

Jet Engine Mechanics diagnose, adjust, repair, or overhaul aircraft engines and assemblies, such as hydraulic and pneumatic systems. Important skills for the job include solving complex problems, troubleshooting, critical thinking, analysis, reading, oral communication, using complex documents and numeracy (of course)!

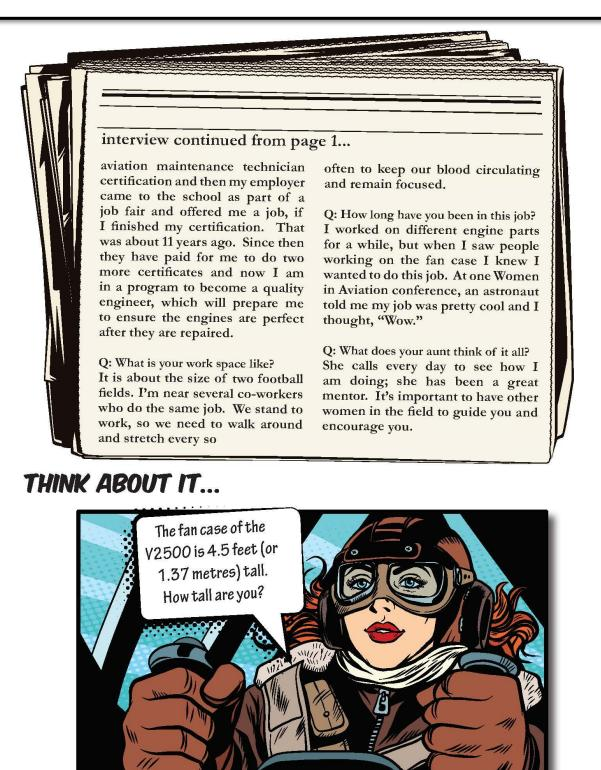


 $\label{eq:linear} Edited from: https://www.nytimes.com/2016/11/13/jobs/pratt-whitney-delta-aviation-jessica-duke.html?rref=collection%2Fcolumn%2Fvocations&action=click&contentCollection=business®ion=stream&module=stream_unit&version=search&contentPlacement=2&pgtype=collection&_r=0 \\ \end{tabular}$



Numeracy

NUMERACY IN THE NEWS





Numeracy





The first-time flier was very nervous as he sat down and buckled up his seat before takeoff. He turned to the flight attendant and asked, "About how often do planes like this crash?"

She thought for a moment and replied, "Usually, just once."

WEIRD JOBS! 1-2-3 GO!

When the streets of Indonesia's capital, Jakarta, kept getting more crowded in the 1990s, the municipal administration enforced a consequential rule: During rush hour, there should be at least 3 people in each car. To allow drivers to cheat the rule, passengers-for-hire emerged. They wait along crowded streets to be picked up by drivers, in order to fulfill the minimum occupancy per car. According to the Jakarta Post, passengers-for-hire do not earn a lot of money, though. Those asked by the newspaper earned a bit more than \$ 1 per ride. Asked about the law's efficiency, one of the passengers replied "Of course it doesn't work. It just creates job opportunities for people like me."



At \$ 1.00 per ride, how much will a professional passenger make in a week if she has four rides each day on Monday, Tuesday and Wednesday, seven rides on Thursday and six rides on Friday?

00.22\$ = (8 + 7) + (8 x 4) :19w2nA





HEY, DO YOU LOVE BIKES AND MAKING THE WORLD A BETTER PLACE?









TEEN FLIES CESSNA ACROSS COUNTRY ALONE!

Ontario teenager, Matthew Gougeon flew 5000 km (3000 miles) alone, possibly becoming one of the youngest pilots to fly solo across Canada.



http://thechronicleherald.ca/novascotia/119062-teen-flies-cessna-across-country-alone



COLOSSAL CARROT CAKE!

Bakers in BC created the world's largest Carrot cake. It measured six metres by six metres by 10 centimetres high. The batter used 500 kilograms of carrots, 4,300 eggs, 500 kilograms of sugar and 625 kilograms of flour. The cake was baked individually in pans — 600 times! And it took 10 bakers several days to complete the task!

http://www.cbc.ca/news/canada/british-columbia/colossal-carrot-cake-batters-world-record-1.3841686

DID YOU KNOW...

A career in baking offers a variety of areas in which to specialize. Bakers are responsible for making breads, bagels, pretzels, cakes, muffins, cookies and pastries as well as chocolate and candy, sugar sculptures and icing. They can prepare many different baked goods or specialize in just one. Depending on their experience and training, they may hire, train and supervise other baking personnel, order and control supplies and stock, and price the various products as well. Bonus – they get to eat some of what they make!



Numeracy



BUILDERS OF THE "HIGH STEEL"

Ironworkers fabricate, construct and join scaffolding, steel buildings, bridges and ornamental ironwork.

What kind of person make a good Ironworker? Ironworker might be the job for you if you:

- aren't afraid of heights
- have good agility and balance
- are cooperative with others
- are able to act quickly in an emergency situation



AN INDIGENOUS TRADITION - MOHAWK IRONWORKERS

The Mohawk Ironworkers of Kahnawake, Akwesasne and Six Nations are said to be "the best ironworkers on the planet." Oral history tells that Indigenous peoples began to work as ironworkers when, in 1886, the Canadian Pacific Railway (CPR) began construction on a bridge that would span the St. Lawrence River, connecting the Kahnawake Mohawk reserve to Montreal, Quebec.

Early on, it was evident that the people of Kahnawake excelled and they were soon highly sought after for the construction of skyscrapers. Their balance, agility, grace and bravery on the high beams was recognized around the world.



SKY ·SCRAP ·ER

I'SKI,SKRAPER/

NOUN

THE TERM "SKYSCRAPER" WAS FIRST APPLIED TO BUILDINGS OF STEEL FRAME CONSTRUCTION OF AT LEAST 10 STORIES (140 FT.). TODAY, SKYSCRAPERS ARE DEFINED AS "A MULTI-STORY BUILDING WHOSE ARCHITECTURAL HIGHT IS AT LEAST 100 M OR 330 FT.

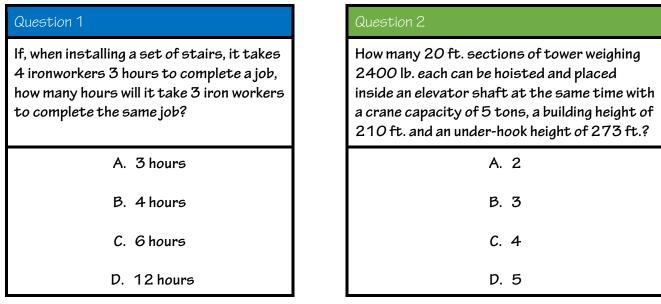


Numeracy 5-2

NUMERACY BITS AND BITES

THINK YOU'VE GOT WHAT IT TAKES TO BE AN IRONWORKER?

Check out these sample questions for the Red Seal exam (answers at bottom of page).



http://www.red-seal.ca/s.1mpl.2.2x.1mQ.5.2st.3.4ns-eng.html?tid=132

ANSWERS: QUESTION 7 (b) QUESTION 2 (b)



"RULE OF THUMB" MEANS...ESTIMATION!

The saying "Rule of Thumb" is an expression that is believed to have started with carpenters who used the length from the tip to the base of their thumbs, rather than rulers, for estimating measurements. Estimation is easily learned and can help workers make quick approximations for many things, such as measurements, times, amounts, etc.



PUT YOUR SKILLS TO WORK!

GIVE YOUR SKILLS A WORKOUT IN THIS SECTION OF THE WORKBOOK. SKILLS, LIKE MUSCLES, GET STRONGER THE MORE WE USE THEM. BUILD YOUR ES MUSCLES BY WORKING INDEPENDENTLY TO COMPLETE ALL OF THE WORKOUTS. YOU CAN CHECK YOUR ANSWERS IN THE ANSWER KEY.

NUMERACY

Use the table of contents to navigate through this workbook. Track your progress by putting a checkmark beside each topic you complete.

	SECTION AND TOPIC Pg.		
ESV	/orkout!	2	3
1	Important Info About Cookies	25	
2	Cessna	29	
3	Green Hair	33	
4	Maria is a Jet Engine Mechanic	35	
5	Hair Planning	39	
6	Lost in Space	45	
7	High Steel	47	
8	Staying Safe on the Road	55	
9	Sky Scrapers and the Price of Fame	59	
10	Tunnel Trouble	65	
11	Area and Volume	75	
12	Estimation	83	
13	The Right, Right Angle	89	
14	Stories in Blue	95	
15	Apprenticeship by the Numbers	101	







I. IMPORTANT INFO ABOUT COOKIES

THE RESULTS ARE IN!



The results of the 2013 Canada Cookie Consumption Survey – conducted by Loblaw to celebrate the 25th anniversary of the President's Choice Decadent Chocolate Chip Cookie – confirmed that 45% of Canadians who eat cookies preferred chocolate chips to any other flavour.

The statistics also revealed some regional differences in how cookies are consumed. About a third of the residents of Alberta, B.C., Manitoba, Newfoundland and Labrador, Ontario and P.E.I. are cookie eaters. Most eat one cookie every day.

The survey also revealed that Quebec had the greatest number of cookies consumed in each sitting. Half the

cookie eaters in the province admitted to eating two at a time.

But cookie consumption was found to be lower in New Brunswick, Nova Scotia and Saskatchewan. Just around one-quarter of the population in each of those three provinces eat a daily cookie. But 8% of Saskatchewanians like eating cookies for breakfast, 30% of New Brunswickers like to eat cookies at work and 18% of Albertans like to eat their cookies in bed.

http://o.canada.com/life/food/chocolate-chips-triumph-in-national-canadian-cookie-survey





Complete the table below using the information in the article.

(data analysis level 2)

Province	2013 population (rounded)	% of pop. who are daily cookie eaters	Actual # of daily cookie eaters
B.C.	4,589,000		
New Brunswick	755,800		
Ontario	13,556,200		
Saskatchewan	1,105,000		

COOKIE RECIPE!

Ingredients – 24 Cookies

Method

 cup butter softened
 ¼ cups packed brown sugar
 4 cups granulated sugar
 2 eggs
 3 teaspoons vanilla
 3 cups all purpose flour
 1 teaspoon salt
 1 teaspoon baking powder
 ¼ teaspoon baking soda
 3 cups good-quality semisweet chocolate chips or

chunks

In a large bowl, beat together brown sugar and granulated sugar. Beat in eggs, 1 at a time; beat in vanilla. In separate bowl whisk together flour, salt, baking powder and baking soda; stir into butter mixture. Stir in chocolate chips. (Make ahead: shape into disc, wrap in plastic wrap and refrigerate for up to 3 days or freeze in freezer bag for up to 1 month. Bring to room temperature before continuing with recipe.)

Roll by 2 tbsp. into balls. Arrange 3 inches apart, on parchment paper-lined rimless baking sheets; flatten slightly.

Bake 1 sheet at a time, in 350F(180C)oven until tops are no longer shiny. 13 - 15minutes. Let cool on pans for 2 minutes; transfer directly to racks to cool.

http://www.canadianliving.com/food/recipe/the-ultimate-chocolate-chip-cookies

Use the cookie recipe to answer the questions that follow.





2. What is the total amount of sugar in the recipe? (measurement and calculation level 2)



How many pounds of butter are in the recipe? (*Hint: 1 pound = 2 cups*) (*measurement and calculation level 2*)



If the baking sheet holds 1 dozen cookies, following the instructions in the recipe, how much cooking time should the baker allow to bake all the cookies? *(measurement and calculation level 2)*







2. CESSNA

NEED HELP? TRY THE BOOSTER.

ROUNDING BOOSTER

TEENAGER TAKES FLIGHT!

In July of 2012, Ontario teenager Matthew Gougeon climbed out the cockpit of his Cessna 182 on a Thursday afternoon and possibly became the youngest pilot to fly solo across Canada. On his incredible journey, Gougeon said he was awed by the Rocky Mountains, nervous when he skirted around Ontario lightning storms and felt vulnerable when, outside of Thunder Bay, a huge C-130 Hercules flew over his small Cessna 182.

HOW MUCH DOES SPEED COST?					
Aircraft name	Cruise Speed (mph)	Fuel Burn (gph)	Miles per Gallon (mpg)	Fuel Cost per mph (\$/mph)	Aircraft Price
1970 C-172	125	8.5	14.7	\$0.24	\$35,000
1970 C-182	160	12.5	12.8	\$0.27	\$67,000
1970 C-210	175	15	11.7	\$0.30	\$82,000
1980 C-210	175	15	11.7	\$0.30	\$151,000

http://www.planeandpilotmag.com/article/understanding-speed-in-airplanes/#.WQjrURPyupo

Use the information in the table above to answer the questions about the aircraft and the trip.





1.

How many more miles per gallon of fuel can a Cessna 182 fly than a 1970 Cessna 210? (*measurement and calculation level 2*)

2 Gougeon flew about 5,000 km (approx. 3000 mi). How many gallons of fuel did he need to complete his trip? (measurement and calculation level 2)

3 Toronto to Sudbury is approximately 255 miles. How long would it take to fly to Sudbury in a Cessna 182? Round to 1 decimal place. (measurement and calculation level 2)



How many gallons of fuel would be needed to make the trip from Toronto to Sudbury? Round to the nearest whole number. (*measurement and calculation level 2*)







Fuel for the Toronto to Sudbury trip is estimated to cost \$2.75 a gallon. If that cost were to increase by 3%, how much needs to be budgeted for fuel for a return trip? Round your answer to the nearest \$10, making sure there are sufficient funds for the purchase. (*measurement and calculation level 3*)







3. GREEN HAIR

HAIR SALON GOES GREEN!

Troy Bellefontaine, owner of Beauty Mark in Fort Simpson, N.W.T. wants to be the greenest salon owner in the North. In order to achieve this goal, he has joined Green Circle Salons, a group that helps salons recycle up to 95% of their waste. His salon, has room for just two clients at a time and produces about a "garbage bag" a week of hair and other garbage from foils and hair dye tubes. At Beauty Mark, a \$ 1.50 fee for the recycling service gets passed on to each customer. Bellefontaine says that doesn't cover the cost of shipping, which he estimates at an additional \$ 3.00 per customer; a cost that he covers. To keep costs and emissions down, Troy drives his recycling to Edmonton every few months, when he picks up salon supplies.

http://www.cbc.ca/news/canada/north/green-salon-fort-simpson-1.3922335

Use the information above to answer the following questions:

1.

What is the total estimated cost of the recycling, per client? (money math level 2)





2.

If a typical garbage bag holds about 30 litres of trash, how many litres of trash was the salon sending to the landfill each year, before the recycling program? (*measurement and calculation level 2*)

3.

If the salon is now diverting the maximum amount of waste, how much trash will be sent to the landfill each year? (*measurement and calculation level 2*)



How many garbage bags will be required to send the trash to the landfill? (*measurement and calculation level 1*)



More salons becoming involved in the project could help to lower recycling costs. If total costs were to be reduced by 6%, and that saving was proportionately passed on to the client, what would the new fee per client be for the recycling program? Round your answer to the nearest 5 cents.

(measurement and calculation level 3)







4. MARIA IS A JET ENGINE MECHANIC

NEED HELP? TRY THE BOOSTERS.

- PERIMETER BOOSTER
- MEASUREMENT CONVERSIONS METRIC TO METRIC BOOSTER

HELPING JETS TAKE FLIGHT!

In the article <u>Maria is a Jet Engine Mechanic</u> Maria says her work area is "almost five football fields" and that it's important to walk around and stretch every so often. A typical football field is 48.5 metres by 109 metres.

1.

If Maria walks the perimeter of her work area, how far does she walk? (*measurement and calculation level 2*)

2.

If the average walking speed is 5km/hour, how long will it take her to walk the perimeter once? (*Hint: you will need to know how many metres are in a kilometre.*) (*measurement and calculation level 2*)





Employers paying for you to continue your education is a terrific benefit and one that can be worth a lot of money. Maria says that, in the 11 years she's worked there, her employer has paid for her to complete two programs.



If the first program cost \$8000 and the second cost \$12500, on average, how much did the company pay each year towards Maria's further education? Round your answer to the nearest dollar.

(money math level 2)

According to researchers at Stanford University, talking scheduled walking breaks during the work day is not only good for your body, but also helps you to be more creative in your job. The Canadian Heart and Stroke Foundation further recommends that adults age 20-50 walk 7,000-10,000 steps a day to maintain general good health. You can track your number of steps using a pedometer or other type of step / fitness calculator.

4.

Use the following information to calculate what a "step" means for you and how far you walk on a typical day.

(measurement and calculation level 3)

Calculate your stride (the length of 1 step)

- A. You need 2 markers (coins work) and a long flat walking surface (sidewalk, hallway)
- B. Place a marker where you are going to start
- C. Walk 20 steps and place the second marker where you end up
- D. Measure the distance between the two markers in centimeters
- E. Repeat steps C-E five times and <u>average</u> the answers to get the most accurate result
- F. Divide the result by 20. This is the length of your stride





5.

Using the length of your stride in the calculation, if you walk the recommended 10,000 steps a day, how far will you have walked? Convert your answers to kilometres. (*measurement and calculation level 3*)



Using a distance calculator, such as an online map program, in the table below enter the distance for each of three trips. Then, using the length of your stride in the calculation, enter the number of steps in each trip. (trip example – home to school) (*measurement and calculation level 3*)

TRIP	Distance in km	# of steps	







5. HAIR PLANNING

MIXING IT UP!

Hair stylists help people to look and feel their best. Styles change and evolve and stylists need to upgrade and learn new skills, to keep up with new trends, products and styles. In the salon, hair stylists must be able to manage their time so that clients are not kept waiting and they must be able to correctly calculate formulas for hair products, to avoid errors such as applying incorrect colour or treatment products.

Blonde on Blonde Brightener

Blonde on Blonde ensures hair remains shiny and healthy looking even after blow-drying. The one-of-a-kind formula creates gleaming, long-term shine. It also smells good and is hypo-allergenic.

Standard off-scalp application:

Mix: in a plastic bowl - 1 level scoop of Blonde on Blonde and 120 ml (4 fl. oz.) of conditioner of your choice. Mix thoroughly.

Apply: to dry, unwashed hair using an off-the-scalp technique

Process: at room temperature until desired volume is reached. (Min. 10 min.) Rinse completely. Shampoo lightly.

Use the document above to answer the first two questions on the next page.





1.

You need 1 ½ times the standard quantity of Blonde on Blonde for your client's hair. How much of each ingredient do you need to mix? (*measurement and calculation level 2*)



You estimate that your client's hair will need to process for 2 ½ times the minimum recommended time for Blonde on Blonde. How long will it need to process? (scheduling budgeting and accounting level 2)

KEEPING ON SCHEDULE!

In the salon, hair stylists must be able to manage their time so that clients are not kept waiting.

.....

APPOINTMENT SCHEDULE					
4:00 PM 4:15 PM 4:30 PM					
tint [45min]					
4:45 PM	5:00 PM	5:15 PM			
	trím [15 mín]	woman [45mín]			
5:30 PM	5:45 PM	6:00 PM			

Use the appointment schedule above to answer the following questions:







Based on the schedule above, what time will the stylist finish work? (scheduling, budgeting & accounting level 1)



The 5:15 PM client arrived 10 minutes late and has requested an extra conditioning treatment that will add 15 minutes to her appointment. Based on the schedule above, what time will the stylist finish work? (scheduling, budgeting & accounting level 2)

COLOUR CONTROL!

Hairstylists compare measurements of time, temperature and fluid volume to specifications outlined in product information sheets and colour charts so that they can control the outcomes of hair colouring treatments. (*data analysis level 1*)







In the Colour Processes chart, what is the most common ratio of hair colour to developer? (*data analysis level 2*)

COLOUR PROCESSES				
Process	Process Hair Colour Develope			
Permanent Colour	2 oz.	2 oz. 20 volume	45 minutes	
Double pigment Permanent colour	2 oz.	1 oz. 40 volume	45 minutes	
Intense colour	1 oz. SHADE + 1 oz. AMPLIFIER	2 oz. 20 volume	45 minutes	
Demi Permanent	1 oz.	1 oz. 20 volume	1 minute – 1 day	
Semi Permanent	1 oz.	1 oz. 10 volume	15 – 20 Minutes	
Toner	1 oz.	1 oz. 10 volume	15 – 20 minutes	
Gloss	2 oz. Colour Gloss		10 – 15 minutes w/Heat	
Glaze	2 oz. Colour Gloss		10 – 15 minutes w/Heat	
Camo Colour	2 oz. Colour Gloss +1 oz. Colour Gloss	3 oz. 10 volume	15 minutes	
High Lift Colour	2 oz.	2 oz. 60 volume	45 minutes	



If the client wants demi-permanent colour to last three weeks, how long should it be left on? (*measurement and calculation level 2*)





7. What is the total amount of product required for Camo color? (*measurement and calculation level 1*)



It takes 40 minutes once the semi-permanent color process is complete to finish a hair appointment. If the client has to leave by the salon by 3:45 p.m. what is the latest time that the color can be applied? (scheduling, budgeting & accounting level 2)







6. LOST IN SPACE

NEED HELP? TRY THE BOOSTERS:

 MEASUREMENT CONVERSIONS - METRIC TO IMPERIAL / IMPERIAL TO METRIC BOOSTER
 ROUNDING BOOSTER



NASA lost a \$125M satellite because the teams of scientists building the satellite used different measurement systems and failed to notice errors in conversion. A simple, but costly mistake. Use the Measurement Conversions - Metric to Imperial / Imperial to Metric to help you complete the conversions below. Calculate to 2 decimal places.

Convert the measurements below from Imperial to metric. (measurement and calculation level 2)

6 feet to metres

1

5 miles to kilometres

7.5 yards to metres





2. Convert the measurements below from metric to Imperial. (measurement and calculation level 2)

5 centimetres to inches

23 kilometres to miles

13 metres to feet

Conversion errors can happen when items used to complete a project are measured using different systems. Recalculate the measurements for the seven items on the materials list so that all are in metric. Round to the closest tenth. (measurement and calculation level 2)

1	12.5 ft. hose	
2	3 m copper tubing	
3	3 pieces of plastic pipe @ 6-in. ea.	
4	4 ft. x 8 ft. sheet plywood cut in 17 in. strips	
5	1.5 kilos nails	
6	15.5 square ft. tile	
7	9 yards outdoor tarp	







7. HIGH STEEL

KEEPING SAFE IN THE SKY!



Mohawk Ironworkers is a 13-part half hour documentary series that celebrates the steely determination of the Mohawk ironworkers of Kahnawake, Akwesasne and Six Nations who are said to be "the best ironworkers on the planet."

http://aptn.ca/mohawkironworkers/

Using a mixture of dramatic HD "high steel" footage, on the job and home-life reality shooting and archival material, each half hour episode presents a fascinating visual and moving story of the ironworkers and their families – as they face the realities of one of the most dangerous jobs on the planet. Episodes like Training for Steel and Women of Steel, describe the history of the ironworkers, how training has changed and how women are succeeding and prospering in the trade. The series premiered Tuesday, September 6, 2016 on APTN. http://aptn.ca/mohawkironworkers/







Ironworkers help build skyscrapers. A skyscraper is "a multi-story building with an architectural height of at least 100 m or 330 ft." The tallest building in Canada is First Canadian Place in Toronto. It is 298 m (978'). The chart below shows some of the tallest buildings in the world.

TALLEST BUILDINGS IN THE WORLD						
RANK	BUILDING COUNTRY		HEIGHT	Height	FLOORS	Cost
				m		
1 Burj Khalifa UAE			2717	828	163	1.63B
2	Shanghai Tower	China	2073	632	128	2.4B
3	Abraj Al-Bait Clock Tower	Saudi Arabia	1971	601	120	14.49B
11	Petronas Towers 1 & 2	Malaysia	1483	452	88	1.65B
31	Empire State Building	USA	1250	381	102	41M
83	Chrysler Building	USA	1047	319	77	20M
103	First Canadian Place	Canada	978	298	72	85M (est.)

https://en.wikipedia.org/wiki/List_of_tallest_buildings

Use the information in the Tallest Buildings chart to answer the questions below.

Assuming all the floors in a building are the same height, calculate the cost per floor of the buildings ranked 1, 2, 31 and 103. Round to the nearest dollar. (scheduling, budgeting and accounting math level 2)

#1

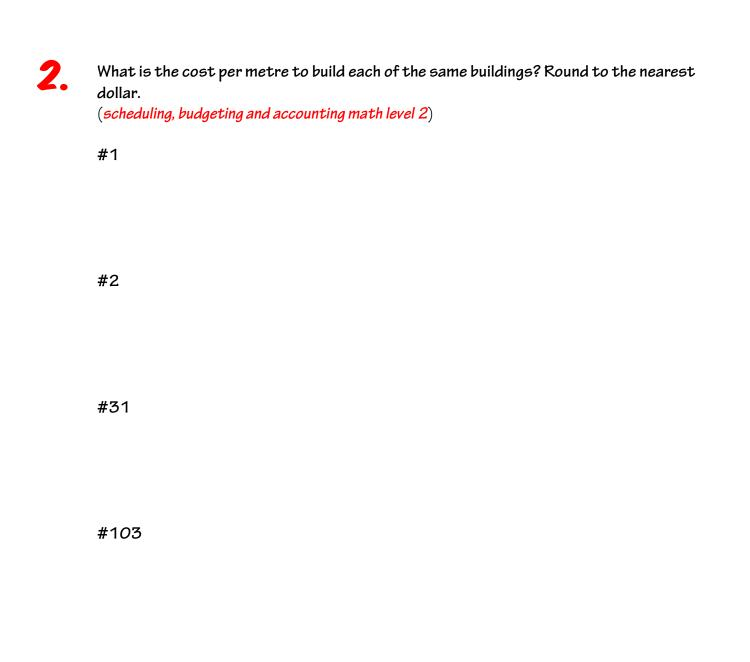
#2

#31



#103












What would it cost to build the Empire State Building today assuming that, with inflation, 1dollar in 1931 = 16 dollars in 2016? (scheduling, budgeting and accounting math level 3)





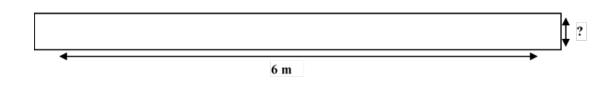
BEAMS OF STEEL!

One of the reasons it became possible to build skyscrapers was because of the use of steel in the construction. Steel beams need to be deep enough to support their length and the weight of any load that will be placed on them. A beam should be about 6 cm deep for every 100 cm in length.



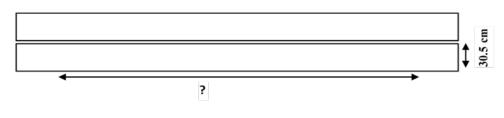


The beam below is 6 metres long. How deep should it be? (measurement and calculation level 2)



2.

The beams shown below are each about 30.5 cm deep. Rounded to the nearest metre, what is the longest the beams can be and still be strong enough? (*measurement and calculation level 2*)







3.

The floor of the building you are working on is 40 m wide. 40 m steel beams are to be placed every 2.4 m across the space. To the nearest whole number, how many beams will be needed? Make a labelled diagram of your answer. (*measurement and calculation level 3*)



Numeracy

Ironworkers calculate distances and angles when placing structural steel and rebar. They may calculate the spacing of supports and reinforcing bars. They total lengths and widths to ensure supports and reinforcing bars are evenly placed. They calculate distances and angles to lay out materials for cutting and fabrication.

(measurement and calculation math level 3)

Check out the Essential Skills profile for Ironworkers http://www.jobbank.gc.ca/es_view_profile-eng.do?prof_id=123&lang=eng

What other trades work on building skyscrapers? Below, for you to explore, is a list of some of the other trades, along with links to the essential skills profile for each.

TRADES THAT BUILD SKYSCRAPERS

Construction craft labourers http://www.jobbank.gc.ca/es_view_profile-eng.do?prof_id=18&lang=eng

Mobile Crane operators http://www.jobbank.gc.ca/es_view_profile-eng.do?prof_id=61&lang=eng

Concrete finishers http://www.jobbank.gc.ca/es_view_profile-eng.do?prof_id=16&lang=eng

Elevator constructors http://www.jobbank.gc.ca/es_view_profile-eng.do?prof_id=297&lang=eng

Lathers (Internal Systems Mechanics) http://www.jobbank.gc.ca/es_view_profile-eng.do?prof_id=131&lang=eng

Construction Electricians http://www.jobbank.gc.ca/es_view_profile-eng.do?prof_id=17&lang=eng

Plumbers

http://www.jobbank.gc.ca/es_view_profile-eng.do?prof_id=38&lang=eng







8. STAYING SAFE ON THE ROAD

NEED HELP? TRY THE BOOSTER.

• ROUNDING BOOSTER

HITTING THE ROAD FOR WORK!

Many people drive to and from work each day and some jobs require workers to drive as part of their jobs. Plumbers or caterers for example, may have to drive to more than one location, to get their work done. Data on road safety and on workplace accidents is a helpful reminder to all of us to be careful and especially to young people, who, according to research, are far more likely to be injured or killed on the road and on the worksite. Use the data in <u>Safe on the Roads in 2014?</u> and the data tables found on *page 3*, to answer the questions below. Round your answers to the nearest whole number.

1.

How many licensed drivers were there in Canada in 2014? (*data analysis level 2, reading level 2*)



How many collisions resulting in fatalities involved drivers 16-24? (*data analysis level 2, reading level 2*)





3.

How many collisions resulting in serious injuries involved drivers 16-24? (*data analysis level 2, reading level 2*)



Create and administer your own survey related to safe driving. Collect the information and create a table or graph that represents your results. Compare your results to the Safe on the Road results on page 4. Determine if your results are similar or different. If they are different, what do you think might be the reason(s) for the difference? (*data analysis level 3, digital technology level 2, oral communication 2, critical thinking 3*)

To help you get started, on the next page there is some background information on surveys and some helpful suggestions.





To help with your survey plan, here is some background on surveys and a few suggestions.

- 1. Good survey questions are short and easy to understand.
- 2. A question should have only one part. For example, do not ask questions like
 - Do you drive to work every day and have you ever had an accident?
 - The question is problematic because you will not know from the respondent's answer whether he/she is answering the question about driving to work every day or having had an accident. Without knowing the difference, your data will be inaccurate.
- 3. It's a good idea to limit your survey to 10-15 questions so people don't get bored.
- 4. Your survey should, at a minimum, collect information on the following:
 - Age
 - Ever in a car accident
 - Ever injured in a car accident
 - Questions on driving habits, such as
 - Do you text while driving?
- 5. Other possible questions are:
 - How many years have you been driving?
 - How far do you drive each week?
- 6. Decide who you will survey. Will you survey just one type of respondent or several? Some options are:
 - a. Classmates
 - b. Parents or other relatives
 - c. Friends
 - d. Co-workers

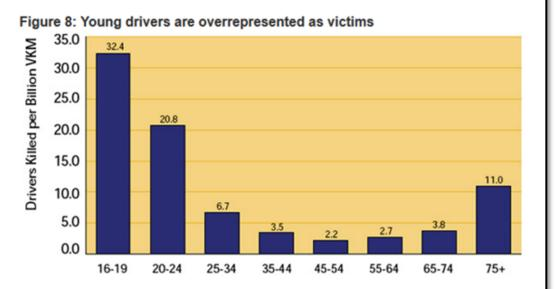




Staying Safe on the Road

SAFE ON THE ROADS in 2014?

According to Canada's *Safe on the Road*, while only 13% of licensed drivers were aged 16-24, 24% of fatalities and 26% of those seriously injured were 16 to 24 years of age. Young drivers 16 to 24 years of age continue to be at higher risk of being killed in motor vehicle collisions per distance traveled than all other age groups, as noted below:



Number of Licensed Drivers by Age (Canada: 2014)					
Age Males Females Total					
16-19	601,391	553,183	1,154,574		
19-24	1,015,355	940,890	1,956,245		
Total collisions resulting in fatalities (2014) 1667			1667		
Total collisions resulting in serious injuries (2014) 110,500					

Source for graphic and text:

http://www.tc.gc.ca/eng/motorvehiclesafety/tp-tp15145-1201.htm







9. SKYSCRAPERS AND THE PRICE OF FAME

NEED HELP? TRY THE BOOSTER.

CALCULATING PERCENT BOOSTER

KING KONG!

One of the most famous movie skyscrapers is the Empire State Building (New York City 1931). It was seen in *James and the Giant Peach* (1996) and destroyed by an alien ship in *Independence Day* (1996), and by Godzilla and the US military in the 1998 *Godzilla* movie. The Empire State Building's observation deck features prominently in *Sleepless in Seattle* (1993) and the tower stars in the movie *Empire* (1964 film), where it is seen in a continuous eighthour-five-minute shot of the building at night. But perhaps its most famous appearance was when it was being climbed by the giant ape, King Kong. Between 1933 and 2005 there were three King Kong movies made.





Numeracy





https://www.pinterest.com/imloveit/king-kong/

	1933	1976	2005
Budget	\$672,000 USD (\$12M	\$24M USD	\$207 million USD
Budget	adjusted for inflation)	(\$100M adjusted)	(\$256M adjusted)
Box Office	\$2.28M USD	\$90.6M USD	\$550.5 million USD
Box Office	(\$51M adjusted)	(\$377M adjusted)	(\$681M adjusted)
Running Time	100 minutes	134 minutes	187 minutes
Height of Kong	12.2m (40 ft.)	5.49 m (18 ft.)	7.7 m (25 ft.)
Tower Climbed	Empire State Building	World Trade Centre	Empire State Building

Use the adjusted amounts to complete questions 1, 2, 3 and 4.

From the classroom to the workplace Essential Skills matter!





How much did each movie make? (<i>money math level 2</i>)
1933
1976
2005

How much did each movie make?

How many times the original investment did each movie make? Calculate to two decimal 2. points. . (money math level 3)

1933

1976

2005





3.	What was the percentage return on investment (ROI) for each version? (<i>scheduling budgeting and accounting math level 2</i>)
	1933
	1976
	2005
Λ	If the 2005 version of King Kong had been made in Canada, what would the cost have been in Canadian dollars? Assume that the exchange rate is 1 Canadian dollar = .76 of a US dollar.

(scheduling, budgeting and accounting math level 2)

1933

1976

2005

5.

Using the original values, rounded to the nearest dollar, what was the production cost per minute for each movie? (scheduling budgeting and accounting math level 2)



Numeracy



In 2017, a fourth movie, *Kong: Skull Island*, was added to the King Kong franchise.

Filmed in Northern Vietnam, on the island of Oahu Hawaii, and on Australia's Gold Coast, the film was directed by Jordan Vogt-Roberts and starred Tom Hiddlestone, Samuel L. Jackson, John Goodman, and Brie Larsen.

The film opened March 10, 2017 to coincide with the franchise's 84^{th} anniversary.

Interestingly, Skull Island actually cost less to produce than the 2005 King Kong movie. It cost 185 million versus 207 million for the 2005 movie.





According to the film industry, a film needs to make roughly 2 times its production costs to be considered profitable. Using the cost to produce Skull Island and an average ticket price of 11, calculate how many tickets would have to be sold for the film to be profitable. (*measurement and calculation level 2*)

Producers, directors, choreographers and others who oversee and control the technical and artistic aspects of film, television, radio, dance and theatre productions:

• May create and monitor budgets. For example, ...create and monitor operating budgets. They consider factors such as costs of overhead, labour, equipment, materials and supplies. They forecast production expenses and income from funding sources and ticket sales. They monitor these budgets to accommodate variations in costs and revenue. (scheduling, budgeting and accounting level 4)

Check out the Essential Skills profile for Producers, Directors, Choreographers and Related Occupations

http://www.jobbank.gc.ca/es_view_profile-eng.do?prof_id=248&lang=eng








10. TUNNEL TROUBLE

NEED HELP? TRY THE BOOSTER.

• PERIMETER BOOSTER

KEEPING ON TRACK!

The French train operator (SNCF) has discovered that 2,000 new trains it ordered, based on measurements provided by the rail operator (RFF), are too wide for many platforms. The error has so far cost RFF over 50m euros (\$68.4M) and it is likely to cost more. There are more than 1,000 platforms to be adjusted. The error seems to have happened because RFF gave measurements of platforms built less than 30 years ago, but many of the platforms were built more than 50 years ago, when trains were




https://www.youtube.com/watch?v=h_JZhldWQPA

a little slimmer. This means the platform edges are too close to the tracks and the trains cannot get in.

http://www.smartcitiesdive.com/ex/sustainablecitiescollective/are-light-rail-tunnels-really-cost-prohibitive/1089228/

Getting a train through a tunnel is like putting a circle in a square. The measurements have to be



exactly right or it won't fit. The distance around the outside of a square or other figure is called perimeter (P). The distance around the outside of a circle is called perimeter or circumference (C).





Learn how to calculate the distance around different shapes by reading the Perimeter Booster then calculate the perimeter of the shapes below. (*Hint*: *Write the dimensions on the images first*.)

1.

Square - is done for you (measurement and calculation level 2)

	2.5 cm		
Length = 2.5 cm			
Width = 2.5 cm	2.5 cm	2.5 cm	
P=2.5×4			
P = 10	2.	5 cm	



Rectangle

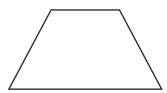
(measurement and calculation level 2)

Length = 3 mWidth = 9 cmP =



Trapezoid (measurement and calculation level 3)

Sides = 1.2 m Big base = 2 x side Small base = 76 cm P =










Circle (measurement and calculation level 2)


Radius = 35 cm C =





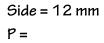
Circle (measurement and calculation level 2)

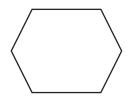
Diameter = 4 yards less 2 in C =





Hexagon (measurement and calculation level 2)









CAN YOU GET THE TRAIN THROUGH THE TUNNEL?

If the tunnel opening is square and one side is 4.2 metres, and you need an added 36 cm of clearance on each side, for the train, what is the maximum radius of a round train going through the tunnel?

(measurement and calculation level 3)







MAKE A DRAWING TO SCALE


A scale drawing is one that shows a real space or object, with the sizes made smaller or larger by a certain, consistent amount. That amount is called the scale.

It is shown on the drawing as the scale length followed by a colon (:) and the actual length of the real space or object. For example, a drawing might show a scale of 1 cm: 10 cm. This would mean that any section of the space or object in the drawing, drawn to the size of 1 cm would have a size of 10 cm in the real world. For example, a measurement of 15 cm on the drawing of a chair would be 150 cm on the real chair.





Scale drawings also make use of the "alphabet of lines" which is a set of line-based symbols that give meaning to the drawings. One of the most common lines you will see is a *dimension line*. It is a thin line that is a double ended arrow. It has small bars to indicate the start and end of the line. The measurement it represents will be shown in the middle.



Graph paper is very useful when creating scale drawings. Graph paper has been provided on the pages that follow. Each square on the paper = .25 cm.

8.

Make a scale diagram of your answer for question 7. Use the scale 1 cm = .5 m. Show the measurements on the drawing.

(measurement and calculation level 3)




Measure the perimeter of your room. Make a scale diagram of the room. Use the scale 2 cm = 1 m.

(measurement and calculation level 3)





Numeracy

























11. AREA AND VOLUME

NEED HELP? TRY THE BOOSTERS.

- AREA
- METRIC TO METRIC CONVERSION
- METRIC TO IMPERIAL / IMPERIAL TO METRIC
 CONVERSION

WHAT'S ON THE INSIDE?

Just as it is useful to know how to calculate perimeter (distance around the outside of an object), it's useful to be able to calculate the size of the space that is enclosed by or taken up by an object. The size of this space is called the area or volume.

Area refers to the space inside a two-dimensional shape or object, like a square or a rectangle or a circle.



Volume refers to the amount of space inside a three-dimensional object.



Units of area are squared – square metres, centimetres, feet, inches, etc. They are written as m^2 , cm^2 , ft.² etc.

Units of volume are *cubed* – cubic metres, centimetres, feet inches etc. They are written as m^3 , cm^3 , ft.³ etc.





AREA

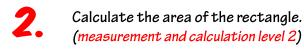
Area of squares and rectangles is calculated as length (I) x width (w). The answer is described in square units – cm^2 , ft.², etc.

Calculate the area of each of the shapes below. Remember to show the units in your answer. Round to two decimal places.

1.

The square is done for you, as an example. (measurement and calculation level 2)

Length = 2.5 cmWidth = 2.5 cmA = 2.5×2.5 A = 6.25 cm^2 2.5 cm



Length = 3 ft. Width = 1 ft. A =





Calculate the area of the rectangle. (measurement and calculation level 2)

Length = 3 m Width = 9 cm A =








Calculate the area of the circle. (measurement and calculation level 2)

Area of a circle is calculated as pix radius squared. Remember, pi = 3.14 and radius is half of diameter. The answer is described in square units – cm², ft.², etc.

Radius = 35 cm A =






Calculate the area of the circle. Show your answer in inches and in feet. *(measurement and calculation level 2)*

Diameter = 4 yards less 2 in

A =

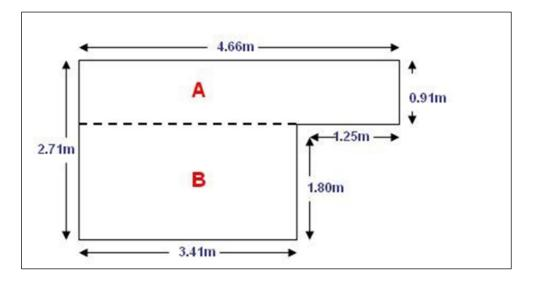








Calculate the total area of the floor in the room shown below. Round to two decimal places. (*measurement and calculation level 2*)



Tile setters calculate area to determine the number of tiles required to complete a floor. Check out the skills tile setters need here.

http://www.jobbank.gc.ca/es_view_profile-eng.do?prof_id=320&lang=eng

7.

The tile setter needs to lay a subfloor in the room above, before tiling. The plywood comes in 4 ft. x 8 ft. sheets. How many full sheets of plywood need to be purchased to complete the job? (*Hint:* 1 m^2 is equal to about 10.76 ft.²) (measurement and calculation level 3)



Numerac

WHAT ELSE IS ON THE INSIDE?

VOLUME

Common 3-dimensional shapes are known as regular polyhedrons. Volume of regular polyhedrons is calculated as length (I) x width (w) x height (h).

Regular Polyhedrons have

- straight edges •
- flat sides called faces
- corners called vertices

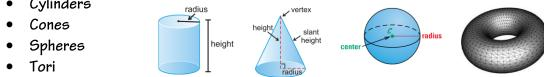




Triangular Prism

Common shapes like cylinders are known as 3-Dimensional Shapes with Curves.

Cylinders



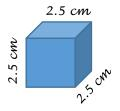
Volume of 3-dimensional shapes with curves is calculated as pix radius squared x height. Remember pi = 3.14 and radius is half of the diameter.

Calculate the volume of each of the shapes below. Answers should be described in cubed units - cm³, ft.³, etc. Remember to show the units in your answer.

Calculate the volume of the cube. (regular polyhedron with 6 equal faces)

Cube is done for you as an example. (measurement and calculation level 2)

Length = 2.5 cmWidth = $2.5 \, cm$ Height = 2.5 cm $V = 2.5 \times 2.5 \times 2.5$ $V = 15.63 \text{ cm}^{3}$









Calculate the volume of the rectangular prism (This is a regular polyhedron also called a cuboid. It has 6 faces that are rectangles) *(measurement and calculation level 2)*

Length = 3 ft. Width = 1 ft. Height = 1.5 ft. V =






Calculate the volume of the rectangular prism (This is a regular polyhedron also called a cuboid. It has 6 faces that are rectangles) Show your answer in cm and m. *(measurement and calculation level 2)*

Length = 3 m Width = 9 cm Height = 9 cm V = V =

4.

Calculate the volume of the cylinder. (This is a 3-dimensional shape with curves) (*measurement and calculation level 2*)

Radius = 35 cm Height = 70 cm V =










Calculate the volume of the cylinder (This is a 3-dimensional shape with curves) (*measurement and calculation level 2*)

Diameter = 4 yards less 2 in Height = 2.5 ft. V =



Landscape technicians use volume calculations to prepare fertilizer, fungicide, herbicide and insecticide mixtures. Check out the skills landscape technicians need here: http://www.jobbank.gc.ca/es_view_profile-eng.do?prof_id=129&lang=eng



The landscape technician needs to mix 180 ml of liquid fertilizer concentrate into 4 litres of water. What is the volume of the bucket below? Show your answer in litres. (Hint: 1 cubic millilitre is one-millionth of a litre.) Is the bucket large enough to hold the mixture? (*measurement and calculation level 3*)







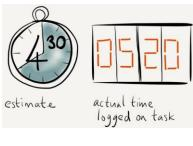


12. ESTIMATION

NEED HELP? TRY THE BOOSTERS.

- ROUNDING
- AREA
- PERIMETER

HOW MUCH?



The ability to estimate is necessary in daily life and at work. About 60% of the math that adults do on a daily basis is estimation. We estimate all sorts of things - whether we think we have time to write that essay later or if we need to do it now, whether we need to get gas to get somewhere, or how much we have to spend until payday.

http://wpsmith.net/wp-content/uploads/2015/09/time-estimation-v-actualtime.jpg

Estimation is critical to many decisions made at work. For example, packing problems are a common challenge for industries and packing capacity is much easier to estimate when materials are of a

common size and shape. Just recently Canadian National Railway (CN), developed a new and safer way to transport, by rail, bitumen, the heavy oil mined in the oil sands. The technology turns bitumen into floating, waterproof tablets the size of a bar of soap and can be shipped by rail with less risk of explosion or water contamination. This is an amazing step forward in terms of safe shipping of bitumen. But what's one of the outstanding problems to be solved?



According to Janet Drysdale, vice-president of corporate development at CN, "...we want to perfect the pellet in terms of its shape, its size and the exact composition of polymer that we use in it". The pellets, currently in round form, will eventually be produced as flat squares or rectangles, so that they are stackable as a dry good."

Once they can be stacked, CN will be able to estimate how many can be shipped in a rail car. You can read the whole story at the link below.

http://www.theglobeandmail.com/news/national/cn-develops-technology-that-could-make-bitumen-transportation-safer/article34082304/





An important part of estimating accurately is understanding rounded numbers. Rounded numbers are used when an approximation of a value or number is needed, rather than an exact amount. A rounded number has *about* the same value as the number you start with, but is less exact.



Follow the instructions to round each of the numbers described in the table below. *(estimation level 1)*

Question	Answer
103 to the nearest 10	
103 to the nearest 100	
279 to the nearest 100	
84 to the nearest ten	
8.4 to the nearest whole number	
17.82 to the nearest 10	

Some things we estimate are the time needed to get ready for something, whether or not we should add gas to the car before going somewhere, and whether we will have time to complete a task later or we need to do it now.



Look at the table of activities below. In Column 1 enter the length of time, in minutes, that you think it takes you to do each activity. Then do the activity and time yourself and enter the actual time in Column 2. How good an estimator are you? *(estimation level 1, measurement and calculation 1, data analysis 1)*

How long does it take	Column 1 ESTIMATE	Column 2 ACTUAL
to get from home to school or work?		
to brush your teeth?		
for toast to pop up?		
to have a shower?		
for water to boil?		
to charge your phone?		





Many of the trades on a construction project use estimation to quickly calculate time and material needs.



Using the Permit Plan on the next page, provide your best estimate for each of the questions in the table below. Round to the nearest whole numbers. Write your estimates in Column 1 in the table. (Hint: New walls also need drywall.) (estimation level 2)

Next calculate the answers using the actual figures in the plan and enter the answers in Column 2. Compare them to your estimate. (*measurement and calculation level 2*)

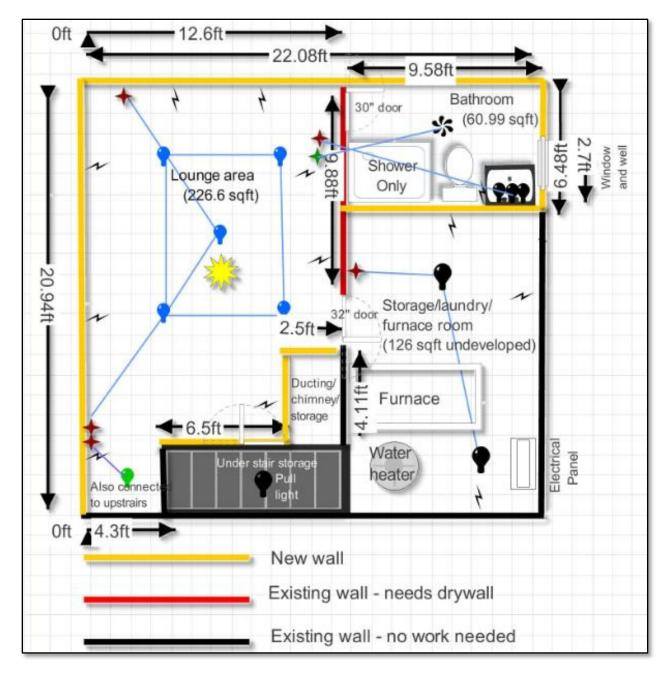
2% is a typical margin for error in a construction job. That is, budgets are built assuming that actual figures will be either 2% above or 2% below the final calculations. Calculate the percentage margin of error between your estimates and the actuals and enter that number in Column 3. Use + to indicate if your estimate was higher than the actual and – if it was below. Were you close? (data analysis 1, measurement and calculation level 3)

	Column 1 ESTIMATE	Column 2 ACTUAL	Column 3 % DIFFERENCE
Approximately how big is the bathroom?			
Approximately how many feet of wall need drywall?			
Approximately how many square feet is the lounge area?			
Approximately what percentage of the perimeter will be new wall?			





PERMIT PLAN







Here are some other ways estimation is used at work...

Web Developers

- Estimate distances and dimensions when viewing web pages and designs. (*level 1*)
- Estimate the time required to complete project tasks. They may need to consider factors such as complexity of tasks and number of management approval levels. Failure to create accurate estimates can damage their organizations' reputations. (*level 2*)

Check out the essential skills profile for web developers here:

http://www.jobbank.gc.ca/es_view_profile-eng.do?prof_id=354&lang=eng

Construction Estimators

- Estimate the time needed to complete construction projects. They consider factors such as the complexity and size of the projects, the weather conditions expected during construction, equipment and materials needed and special requirement for particular types of jobs.
 - (*level 2*)
- Estimate profits. They consider factors such as potential variations in cost and charge rates, potential project delays and possible cost overruns. Most factors are known but fluctuations can occur within + or -2%. (*level 3*)

Check out the essential skills profile for construction estimators here:

http://www.jobbank.gc.ca/es_view_profile-eng.do?prof_id=333&lang=eng

Millwrights

- Estimate weights and distances, e.g. estimate the weight of gearboxes and motors to select appropriate lifting devices and procedures to move them. (*level 1*)
- Estimate time required to complete installation and repair tasks. They consider the type of operation, the complexity of the equipment involved and past experience with similar tasks. (*level 2*)

Check out the essential skills profile for millwrights here:

http://www.jobbank.gc.ca/es_view_profile-eng.do?prof_id=54&lang=eng





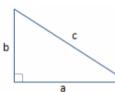


13. THE RIGHT, RIGHT ANGLE

NEED HELP? TRY THE BOOSTER.

• PYTHAGOREAN THEORY

PYTHAGORAS - NOT JUST YESTERDAY'S MAN




Pythagoras was one famous mathematician! He had a formula named after him that is still used today by architects, building and landscape planners, carpenters, tile setters and many others. It's called the Pythagorean Theory and it states that:

In a right angle triangle, the length of the hypotenuse (side c)² is equal to the sum of (side a)² and (side b)². It's usually written as $a^2+b^2=c^2$

In construction, when square corners are needed, it is Pythagoras to the rescue; although, the theory is often called the *3*, *4*, *5 rule*.

Using the theory/rule will always yield a right angle. For example, to ensure the corner of a wooden deck is square, measure 3 units (ft., in., m, cm) down one side and 4 of the same units (ft., in., m, cm) down the other side. Next, measure from the end of the 3- measurement to the end of the 4-measurement.



If the third measurement is 5, you know the corner is square. If it is not 5, ensure the measurements of the two sides are 3 and 4.



Numeracy $\begin{bmatrix} 3\\ 5-7 \end{bmatrix}$

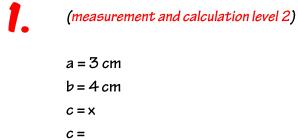


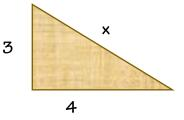
FINDING X WITH HELP FROM PYTHAGORAS

Use the Pythagorean Theorem to find the value of X for each of the following skateboard ramps, which are all right triangles. Round your final answers to one decimal point. Show your calculations. Remember to show the units in your answer.





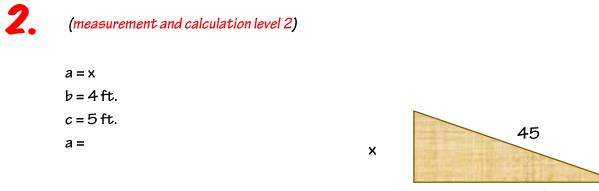








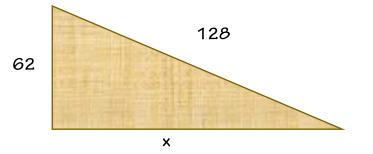




36







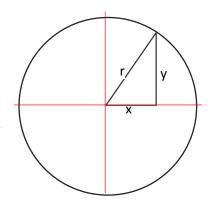


Numeracy 3

The Theorem can also help us to find the radius of a circle. The basic equation of a circle is $x^2+y^2 = r^2$ - when x and y are any two points on the circle and r is the radius.

Find the value of x, y or r in the following right triangles using the Pythagorean Theorem. Round your final answers to one decimal point.


Write the measurements on the triangle sides.





(measurement and calculation level 2)


x = 8 cm y = 5 cm r = ?





(measurement and calculation level 2)





From the classroom to the workplace Essential Skills matter!







(measurement and calculation level 2)

× =	12.5
y =	?
r=	18.5









14. STORIES IN BLUE

BLUEPRINTS




blue print /'bloo, print/ noun A design or other technical drawing. Synonyms: plan, design, diagram, drawing, sketch, map, layout, representation "blueprints of the camera"

verb (North American) Draw up (a plan or model) "a neatly blueprinted scheme"

Why are blueprints blue?

The blueprint process was developed in the 1800s when scientists found an easy way to reproduce documents by combining ammonium iron citrate and potassium ferrocyanide to create something like a photocopy. When the chemicals reacted together they made the paper blue. Blueprints have been mostly replaced by whiteprints, but the name has stuck ever since.



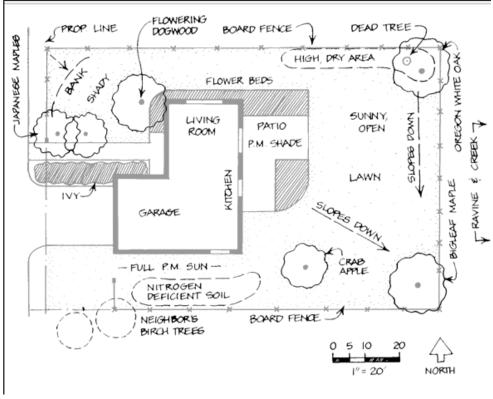




Landscape gardeners use blueprints to plan out the gardens they are creating, to be sure they turn out as expected and to help with explaining their ideas to clients.

Look at the blueprint of the garden below and answer the questions that follow, then checkout the profile for landscape gardeners.

http://www.jobbank.gc.ca/es_view_profile-eng.do?prof_id=129&lang=eng



http://wdfw.wa.gov/living/landscaping/

Estimate the dimensions of the lot in Imperial and metric. (estimation level 2, measurement and calculation level 2, reading text level 2)





How many trees are on the property? (*measurement and calculation level 2, reading text level 1*)



2.

In metres, approximately how far from the edge of the property is the west side of the garage? (*estimation level 2, measurement and calculation level 2, reading text level 2*)





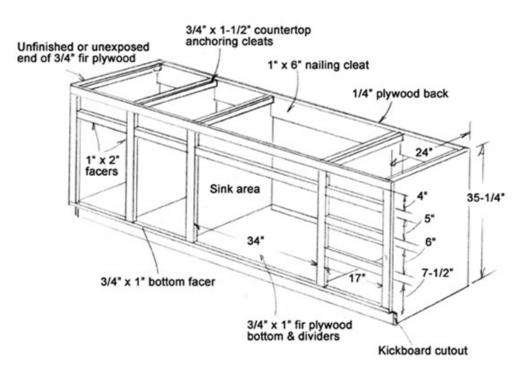


Cabinet makers refer to assembly or shop drawings and blueprints to check details.

Check out the profile for cabinet makers. http://www.jobbank.gc.ca/es_view_profileeng.do?prof_id=240&lang=eng

Cabinetmakers use blueprints to construct or repair things they work on such as kitchen cabinets, windows and window frames, and all types of furniture. Accuracy is very important in the work they do; they regularly need to fit small parts and sub-assemblies together to precisely make and install cupboards and cases and to operate woodworking machines to cut and form parts.

Look at the blueprint below and answer the questions that follow.



http://extremehowto.com/cabinet-building-basics-for-divers





1.

What are the dimensions of the bottom facer? Estimate its length. *(estimation level 2, reading text level 2)*



If the two sections on the left are as wide as the fourth section, what is the approximate width of the object? (*measurement and calculation level 2, reading text level* 2)



If the bottom facers are sold in 36" lengths, how many are required? (*measurement and calculation level 2, reading text level 2*)







15. APPRENTICESHIP BY THE NUMBERS





Apprenticeship:

a form of instruction in which a novice learns from a master of a craft or art. Apprenticeship on-the-job training is combined with rotations of related classroom training, ranging from 6 to 10 weeks, per year.

The great thing about an apprenticeship is that apprentices earn while they learn, become certified journeypersons in their trade when they finish, earn a good wage and have access to exciting career opportunities.

Because apprenticeship is a provincial and territorial concern, there are 13 different systems in Canada each focussed on the labour market in their region. Each provincial and territorial system provides supports, incentives and programs to meet the needs of their apprentices.

There is also a national standard of excellence called the Interprovincial Red Seal Program. 55 of the trades in Canada are part of the Red Seal Program. Journeypersons in those 55 trades are able to work in any of the participating jurisdictions without needing to retrain to meet a local standard.





When making decisions about which trade to pursue, it can be helpful to read documents with data on trade registrations. The information can help you understand trends and prompt further investigation into the best trades to consider. Read the table below and answer the questions that follow.

	2010	2012	2014
REGISTRATIONS		NUMBER	
Total - major trade groups	430,452	444,672	451,140
Automotive service	45,870	41,826	42,225
Carpenters	51,516	49,218	45,915
Early childhood educators and assistants	7,974	8,118	7,623
Electricians	66,120	67,023	70,851
Electronics and instrumentation ²	6,087	6,066	7,314
Exterior finishing	14,184	13,710	13,695
Food service	18,708	20,856	21,210
Hairstylists and estheticians	20,259	19,392	17,541
Heavy duty equipment mechanics	12,429	13,914	15,651
Heavy equipment and crane operators	11,769	13,251	14,793
Interior finishing	18,327	18,111	18,387
Landscape and horticulture technicians and specialists	3,198	4,074	4,665
Machinists	10,641	9,579	9,240
Metal workers (other)	8,637	10,059	12,324
Millwrights	12,036	12,255	12,549
Oil and gas well drillers, servicers, testers and related workers	5,244	4,731	4,221
Plumbers, pipefitters and steamfitters ³	44,835	45,774	45,168
Refrigeration and air conditioning mechanics	7,779	8,103	8,334
Sheet metal workers	8,751	8,445	8,358
User support technicians	19,605	26,481	21,306
Welders	16,650	18,738	21,378
Other major trade groups ¹	10,881	14,775	17,160

Registered apprenticeship training, by major trade group

Notes:

Totals may not add up because of rounding.

The major trade groups referenced in this table are a special grouping created from the National Occupation Classification (NOC).

Source: Statistics Canada, CANSIM table 477-0053.

Last modified: 2016-09-08.





1.

Which trade had the largest number of registrations in 2010, 2012 and 2014? (*data analysis level 2, reading text level 2*)

2.

Which trade had the greatest increase in number of registrations from 2010 to 2014? (*data analysis level 2, reading text level 3*)

3.

Which trade saw the greatest decrease in registrations between 2010 and 2014? (*data analysis level 2, reading text level 3*)

In what year were machinist registrations at their highest? (*data analysis level 1, reading text level 1*)

5.

In what year were exterior finishing registrations at their highest? (*data analysis level 1, reading text level 1*)





6.

Which trade had the greatest number of registrations in 2012? (*data analysis level 1, reading text level 1*)



What was the numerical difference in plumber registrations between 2010 and 2012? (*measurement and calculation level 1, reading text level 1*)



What was the percentage difference in plumber registrations between 2010 and 2012? (measurement and calculation level 2, reading text level 2)



The trades are listed in alphabetical order in the table. If they were listed by highest number of registrations in 2014, what would the top three trade groups be? (*data analysis level 2, reading text level 2*)



Calculate question 9 for the year 2010. (*data analysis level 2, reading text level 2*)







In your opinion, what reason(s) can you think of for the change in the number of welder registrations between 2010 and 2014? Describe how you would prove your opinion. (*data analysis level 3, critical thinking level 2, writing level 2*)



In your opinion, what reason(s) can you think of for the change in the number of oil and gas worker registrations between 2010 and 2012? Describe how you would prove your opinion. (*data analysis level 3, critical thinking level 2, writing level 2*)



NUMERACY

Use the table of contents to navigate through this workbook. Track your progress by putting a checkmark beside each topic you complete.

	SECTION AND TOPIC	Pg.	\checkmark
ESE	ooster!	10	07
1	Numeracy Booster - Area	109	
2	Numeracy Booster – Pythagorean Theory	113	
3	Numeracy Booster – Conversions Metric to Imperial/Imperial to Metric	117	
4	Numeracy Booster – Metric to Metric Conversion	123	
5	Numeracy Booster – Mathematical Symbols	127	
6	Numeracy Booster – Percent	129	
7	Numeracy Booster – Perimeter	133	
8	Numeracy Booster – Rounding	137	





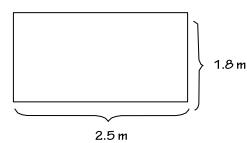


I. AREA

Area is the amount of space inside the boundary of a flat (2dimensional) object such as a rectangle, triangle or circle. This Booster describes steps to calculating area for three twodimensional shapes; rectangle, circle and right angle triangle.



CALCULATING THE AREA OF A RECTANGLE



Basics you need to know:

- Area of rectangles and squares is calculated as length(L) x width(W)
- Answers are expressed as "squared" numbers for example, m² or ft.²
- Width(W) may be called height(H)

<u>Step 1</u>: State what you know in WORDS.

- Length (L) of this rectangle = 2.5 meters
- Width (W) (might be called height (H)) of this rectangle = 1.8 meters
- Area of a rectangle = length x width

<u>Step 2</u>: Turn the words into a formula.

1.
$$A = L \times W$$





<u>Step 3:</u> Insert the measurements you know into the formula and solve for the unknowns.

Hint: keep the measurement units attached to your calculations, so you don't forget them in the final answer. (e.g.) m, cm, in., ft.

A = LxW	
A = 2.5 m x 1.8 m	
$A = 4.5 m^2$	

 $\underline{Step 4}$: State the answer in a sentence.

The area of the rectangle is 4.5 m



CALCULATING THE AREA OF A CIRCLE

Basics you need to know:

- Diameter (d) = $2 \times radius$ (r)
- Radius (r) = $\frac{1}{2}$ the diameter (d x .5)
- There is a measurement called pi
- pi is the ratio of any circle's <u>circumference</u> to its <u>diameter</u>
- $pi(\pi) = 3.14$ (approximately)
- The symbol for pi is π

To calculate area of a circle:

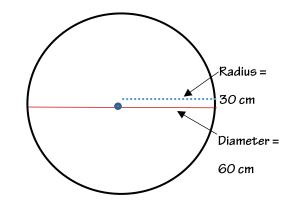
• pixradius(r) squared

<u>Step 1:</u> State what you know in WORDS.

- Diameter of this circle = 60 cm
- Radius of this circle = 30 cm
- pi = 3.14

<u>Step 2:</u> Turn the words into a formula.

 $A = \pi r^2$







<u>Step 3:</u> Insert the measurements you know into the formula and solve the unknowns.

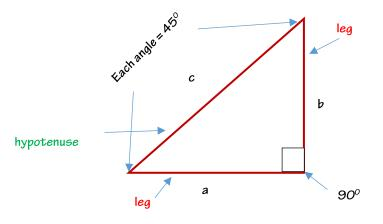
$A = \pi r^2$
A = 3.14 (30 cm x 30 cm)
$A = 2826 cm^2$

 $\underline{Step 4}$: State the answer in a sentence.

The area of the circle is 2826 cm²



A right angle triangle is a triangle in which one angle is a right angle (that is, a 90-degree (900) angle). The sum of the other two angles is equal to 900. Right angle triangles have 2 legs and 1 hypotenuse. The hypotenuse is always the side opposite the right (900) angle.







Basics you need to know:

- Area of right angle triangles is calculated as
 - \circ a side length x b side length divided by 2 (or times 0.5)
 - \circ A = ab / 2

OR

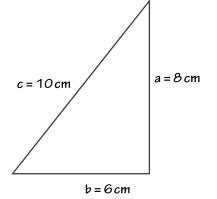
- $\circ \quad A = 0.5(axb)$
- Answers are expressed as "squared" numbers for example, m² or ft.²

<u>Step 1:</u> State what you know in WORDS.

• In the triangle to the right, a = 8 cm and b = 6 cm

<u>Step 2: Turn the words into a formula.</u>

- Area = $a \times b \div 2$ OR
- Area = $a \times b \times .5$



Step 3: Insert the measurements you know into the formula and solve the unknowns.

Option 1	Option 2
$A = 8 cm \times 6 cm \div 2$	$A = 8 \mathrm{cm} \mathrm{x} 6 \mathrm{cm} \mathrm{x} 0.5$
$A = 48 \mathrm{cm} \div 2$	A = 48 cm x 0.5
$A = 24 cm^2$	$A = 24 cm^2$

<u>Step 4</u>: State the answer in a sentence.

The area of the triangle is 24 cm².





300STER

2. PYTHAGOREAN THEORY

This Booster describes steps to using Pythagorean Theory to determine if a corner is square.



THAGOREAN THEORY

Pythagoras was a Greek philosopher born in Samos.

He was a smart guy who said some cool things like:

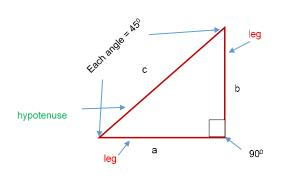
"Rest satisfied with doing well, and leave others to talk of you as they please."

"The oldest, shortest words — "yes" and "no" — are those which require the most thought."

He also came up with a theory about right angle triangles known as the Pythagorean Theorem. It states that:



http://www.resourceaholic.com/2014/09/pythagoras.html



In a right-angle triangle, the length of the $(hypotenuse)^2$ is equal to the sum of (side a)² and (side b)².

How Does It Work?

A right-angle triangle is a triangle in which one angle is a right angle (that is, a 90-degree (90°) angle). The sum of the other two angles is equal to 90°. Right angle triangles have 2 legs and 1 hypotenuse and the hypotenuse is always the side

opposite the right (90°) angle. Pythagorean Theory states that $a^2 + b^2 = c^2$

So, if you know the measurements of any of the two sides of a right-angle triangle, you can figure out the measurement of the third side.



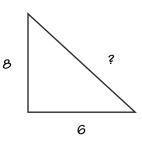


LET'S TRY IT.

The triangle to the right has an a-side that is 6 cm and a b-side that is 8 cm.

What is the length of the c-side (hypotenuse)? ($6 \text{ cm} \times 6 \text{ cm}$) + ($8 \text{ cm} \times 8 \text{ cm}$) = c^2 36 cm^2 + 64 cm^2 = c^2

 $c^2 = 100 \text{ cm}^2$



THE IMPORTANT FINAL STEP:

You need to find the square root of c^2 in order to know the length of c. In this case:

 $c = \sqrt{100} \text{ cm}^2$ 10 x 10 = 100 The square root of 100 = 10 c = 10 cm

HERE'S ANOTHER ONE.

The triangle to the right has an a-side that is 12 ft. and a b-side that is 16 ft.

What is the length of the c-side (hypotenuse)?

 $(12 \text{ ft. x } 12 \text{ ft.}) + (16 \text{ ft. x } 16 \text{ ft.}) = c^2$

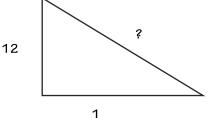
 $144 \, \text{ft.}^2 + 256 \, \text{ft.}^2 = c^2$

 $c^2 = 400 \, \text{ft.}^2$

THE IMPORTANT FINAL STEP:

You need to find the square root of c^2 in order to know the length of c. In this case:

c = √400 ft.² 20 x 20 = 400 The square root of 400 = 20 c = 20 ft.







ONE MORE

The triangle to the right has an a-side that is 18 cm and a c-side that is 30 cm.

What is the length of the b-side?

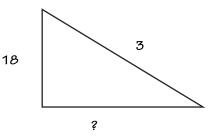
 $(18 \text{ cm} \times 18 \text{ cm}) + (b \times b) = 30 \times 30 \text{ cm}$

 $324 \text{ cm}^2 + \text{X} \text{ cm}^2 = 900 \text{ cm}^2$

 $900 \,\mathrm{cm^2} - 324 \,\mathrm{cm^2} = 576 \,\mathrm{cm^2}$

 $b^2 = 576 \, \text{cm}^2$

THE IMPORTANT FINAL STEP:



You need to find the square root of b^2 in order to know the length of b. In this case:

 $b = 576 \, \mathrm{cm}^2$

 $24 \times 24 = 576$ The square root of 576 = 24

b-side = 24 cm

PYTHAGOREAN THEORY - STILL RELEVANT IN THE DIGITAL WORLD

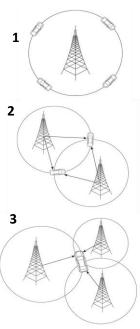
Also thanks to Pythagoras's theory, a cell phone can be located, using a process called cell tower triangulation. It's the same math that powers a 'find my phone' app and helps 911 operators locate you, in an emergency, by using your phone signal.

Here's a really simplified explanation as to how it works:

Three cell phone towers communicate with a cell phone to determine its location.

Using the strength of the signal:

- 1. The first tower calculates the distance to the phone.
- 2. Then a second tower calculates distance to the phone.
 - Where the distances overlap between the first and second towers, there is a possible position for the phone.
- 3. Finally, a third tower is used to calculate distance and the location is locked down.









3. CONVERSIONS METRIC TO IMPERIAL/ IMPERIAL TO METRIC

It is useful to be able to convert measurements quickly and accurately. Most Canadian government services use metric measures, but some industries, such as construction and aerospace, also use Imperial measures. In addition, Canada's largest trading partner, the United States, mainly uses the Imperial system, so we often use goods and services that are expressed in Imperial measures.

Converting a measurement only changes the expression used, not the amount. The measurement of the red line below expressed as inches is 1 inch. The measurement may also be expressed as 2.54 centimetres. This does not change the length of the line, only the way in which it is described.



USING CONVERSION TABLES

Conversion from Imperial to metric or metric to Imperial can be calculated quickly, using conversion tables.

Steps to follow to use a conversion table

- 1. Determine which TYPE OF UNIT will be converted, before referring to specific tables. Will the conversion be for length, volume, mass, area, etc?
- 2. Determine which system you are moving FROM and which system you are moving TO.
- 3. Find the table that corresponds to this movement; is it Imperial to Metric or Metric to Imperial?
- 4. Locate the correct conversion factor from the table.
 - For example, the conversion factor to change inches to centimetres is 2.54. That is, there are 2.54 centimetres in 1 inch.
- 5. Multiply units by the conversion factor.
 - To convert 10 inches to centimetres, multiply 10 x the conversion factor of 2.54.
- 6. Round the decimal to the required number of places. See the Rounding Booster for help.



Numeracy 5-2

Example: Convert 20 metres to yards (metric to Imperial) and round to two decimal places.

- 1. Find the correct table for the conversion.
 - metres and yards are measures of length
- 2. Determine system FROM and system TO.
 - in this case, FROM Metric (20 metres) TO Imperial (yards)
- 3. Locate the table showing Metric to Imperial Conversions for Length
 - See below
- 4. Find the conversion factor for metres to yards
 - 1 metre = 1.0936 yards
- 5. Multiply units by conversion factor
 - 20 m x 1.0936 = 21.872 yd.
- 6. Round the answer to two decimal places
 - 21.87 yd.

LENGTH

Imperial unit	Metric (SI) unit	[Metric (SI) unit	Imperial unit
Inch	2.54 centimetres		Centimetre	0.39 inches
Foot	30.48 centimetres		Metre	3.28 feet
Yard	0.91 metres		Metre	1.0936 yards
Mile	1.61 kilometres		Kilometre	0.62 miles

Example: Convert 37 square yards to metres (Imperial to metric) and round to two decimal places.

- 1. Find tables for area conversions
 - square units are measures of area
- 2. Determine system FROM and system TO
 - In this case FROM Imperial (square yards) TO metric (square metres)
- 3. Locate the tables showing Imperial to Metric Conversions for Area
- 4. Find conversion factor for square yards to square metres
 - 1 sq. yd. = 0.84 sq. m





- 5. Multiply units by conversion factor
 - 37 sq. yd. x 0.84 = 31.08 sq. m
- 6. Round the answer to the nearest tenths
 - 37 sq. yards = 31.08 sq. m (or 31.1 sq. m)

AREA

Imperial	Metric (SI) unit	Imperial	Metric (SI) unit
Acre	0.40 hectare	Hectare	2.47 acres
Square inch	6.45 square centimetres	Square centimetre	0.16 square inches
Square foot	0.09 square metres	Square metre	10.76 square feet
Square yard	0.84 square metres	Square metre	1.20 square yards
Square mile	2.60 square kilometres	Square kilometre	0.39 square miles

Converting Temperature

Celsius to Fahrenheit	Fahrenheit to Celsius
$F = (C \times 1.8) + 32$	C = (F - 32) ÷ 1.8

Convert 20° Celsius to Fahrenheit $F = (20 \times 1.8) + 32$ F = 36 + 32F = 68 Convert 72° Fahrenheit to Celsius $C = (72 - 32) \div 1.8$ $C = 40 \div 1.8$ $C = 22.22^{\circ}$





.



TABLES FOR COMMON INDUSTRY CONVERSIONS

LENGTH

Imperial unit	Metric (SI) unit
Inch	2.54 centimetres
Foot	30.48 centimetres
Yard	0.91 metres
Mile	1.61 kilometres

Metric (SI) uni	t Imperial unit
Centimetre	0.39 inches
Metre	3.28 feet
Metre	1.0936 yards
Kilometre	0.62 miles

AREA

Imperial	Metric (SI) unit	Metric (SI) unit	Imperial
Acre	0.40 hectare	Hectare	2.47 acres
Square inch	6.45 square centimetres	Square centimetre	0.16 square inches
Square foot	0.09 square metres	Square metre	10.76 square feet
Square yard	0.84 square metres	Square metre	1.20 square yards
Square mile	2.60 square kilometres	Square kilometre	0.39 square miles

Weight (Mass)

Imperial	Metric (SI) unit	Met	ric (SI) unit	Imperial	
Ounce (weight)	28.35 grams	Gram		0.035 ounces	
Pound UK	0.45 kilograms	Kilogram	า	2.21 pounds	
ton (2400 pounds US)	1.02 metric tons	Metric to	on (1000 kg)	0.98 UK tons	
ton (2000 pounds UK)	0.91 metric tons	Metric to	on (1000 kg)	1.10 US tons	

Volume (Capacity)

Imperial	Metric (SI) unit] [Metric (SI) unit	Imperial
Fluid ounce (UK)	28.41 millilitres		100 millilitres	3.52 fluid ounces (UK)
Fluid ounce (US)	29.57 millilitres		100 millilitres	3.38 fluid ounces (US)
Quart (UK)	1.14 litres		1 litre	0.88 quarts (UK)
Quart (US)	0.95 litres		1 litre	1.06 quarts (US)
Gallon (UK)	4.55 litres		1 litre	0.22 gallon (UK)
Gallon (US)	3.79 litres		1 litre	0.26 gallons (US)

Temperature

Celsius to Fahrenheit	Fahrenheit to Celsius
$F = (C \times 1.8) + 32$	C = (F - 32) ÷ 1.8





.....



HANDY DANDY TABLE OF MULTIPLIERS

.....

Multiply	by	to get	Multiply	by	to get
mm	.0394	in.	in.	25.4	mm
m	39.3701	in.	in.	.0254	m
m	3.2808	ft.	ft.	.3048	m
m	1.0936	yd.	yd.	.9144	m
km	3280.84	ft.	ft.	.0003048	km
		·			·
Multiply	by	to get	Multiply	by	to get
mm ²	.0016	in. ²	in. ²	645.16	mm ²
cm ²	.155	in. ²	in. ²	6.4516	cm ²
m²	10.7639	ft. ²	ft. ²	.0929	m²
m²	1.1960	yd. ²	yd. ²	.8361	m²
km²	.3861	mi. ²	mi. ²	2.59	km²







4. METRIC TO METRIC CONVERSION

.....

THE METRIC SYSTEM IS ALSO KNOWN AS THE SYSTEM INTERNATIONAL (SI). METRIC UNITS ARE MULTIPLES OF TEN (OR HUNDRED OR TENTHS ETC.) WHICH MAKES THEM EASY TO CONVERT AS YOU JUST NEED TO MOVE THE DECIMAL THE CORRECT NUMBER OF SPACES LEFT OR RIGHT.



CONVERTING METRIC TO METRIC

The metric system uses the prefixes shown in the table below to describe measurements. The shaded prefixes (Hecto, Deca and Deci) are not as commonly used in the workplace as Kilo, Centi and Milli. The Unit is the base size of a measurement

KILO	HECTO	DECA	UNIT	DECI	CENTI	MILLI
(1 <i>000</i>)	(1 <i>00</i>)	(10)	(1)	(1/10)	(1/1 <i>00</i>)	(1/1 <i>000</i>)
kilometer	hectometre	decametre	metre	decimeter	centimetre	millimetre
km	hm	dam	m	dm	cm	mm
kilogram	hectogram	decagram	gram	decigram	centigram	milligram
kg	hg	dag	g	dg	cg	mg
kiloliter	hectoliter	decalitre	litres	deciliter	centiliter	millilitre
kl	hl	dal	l	dl	cl	ml

The rows below the prefixes, list some of the associated metric units.

A trick to help remember the names and order of metric units is to try to make up a sentence in which the words start with the first letters of the prefixes. An example is below.

Kyle Handed Dave 1 Dangerous Cutting Machine





Steps to follow to use a conversion table

- 1. Decide which unit you are changing FROM and which unit you are changing TO.
- 2. Starting at the FROM unit, count over to the TO unit.
- 3. Remember if you moved right or left.
- 4. The number of spaces you counted over is the number of places you will move the decimal
- 5. Move the decimal in the same direction you moved on the table.
- 6. Remember to include the unit in the answer.

Example:

32 mm = X m

You want to change from millimetres to metres. Use the table and count over from millimetres to metres.

Kilometre	Hectometre	Decametre	metre	Decimetre	Centimetre	Millimetre
(1000)	(1 <i>00</i>)	(10)	(1)	(1/10)	(1/100)	(1/1000)
km	hm	dam	m	dm	ст	mm
			• •	-• •	- • •	
70	7.0		•032 m	•32 dm	3 . 2 cm	32 . mm

32 mm = .032 m

You need to move the decimal three spaces. When you do, you can see that 32 mm is the same as 0.032 m.

Moving from right to left

Move the decimal one space to the left for each cell you move in the table. You are moving from many smaller units to fewer bigger units.

Moving from left to right

Move the decimal one space to the right for each cell you move in the table. You are moving from fewer bigger units to many smaller units.

REMEMBER

It is only the units that are changing; not the actual size of the shape or object being measured. A line that is 2000 mm is the same length as a line that is 2 m. See the example on the next page.





Example

A fence line is 35 000 mm. How many metres is it?

Are you moving from big to small units or small to big? Answer = Small to big

Steps:

1	Place a decimal at the end of the number you are converting	35000.
2	Find the prefix of the known amount in the conversion table	milli
3	Locate the prefix or the base unit you are converting to	metre
4	Move the decimal point the same number of places (and in the same direction) that you move on the table.	right to left 3 spaces

Kilometre	Hectometre	Decametre	metre	Decimetre	Centimetre	Millimetre
(1000)	(1 <i>00</i>)	(1 <i>0</i>)	(1)	(1/10)	(1/100)	(1/1000)
km	hm	dam	m	dm	cm	mm
$\bullet \longleftarrow \bullet \bullet \longleftarrow \bullet \longleftarrow$						
			35. m	350.00	3500.0	35 000.

Converting square units

When you convert units that are squared you DOUBLE the number of spaces you move the decimal.

Examples

SMALL TO BIG				
mm - $cm / mm^2 - cm^2$	$cm - m / cm^2 - m^2$	mm – m / mm ² – m ²		
mm to cm – 1 space left	cm to m – 2 spaces left	mm to m – 3 spaces left		
mm^2 to $cm^2 - 2$ spaces left	cm² to m² – <mark>4</mark> spaces left	mm² to m² – <mark>6</mark> spaces left		
$876213 \mathrm{mm^2} = 8762.13 \mathrm{cm^2}$	$256 \mathrm{cm}^2 = .0256 \mathrm{m}^2$	$4789 \mathrm{mm^2} = .004789 \mathrm{m^2}$		

BIG TO SMALL				
$cm - mm / cm^2 - mm^2$	$m - cm / m^2 - cm^2$	$m - mm / m^2 - mm^2$		
cm to mm – 1 space right	m to cm	m to mm – 3 spaces right		
cm^2 to $mm^2 - 2$ spaces right	m^2 to $cm^2 - 4$ spaces right	m² to mm² – <mark>6</mark> spaces right		
$42239 \mathrm{cm}^2 = 4223900 \mathrm{mm}^2$	$765 \mathrm{m}^2 = 7650000 \mathrm{cm}^2$	$56m^2 = 56000000\text{mm}^2$		







5. MATHEMATICAL SYMBOLS

THIS BOOSTER DESCRIBES SOME OF THE COMMON SYMBOLS USED IN MATHEMATICS.



THE BASICS OF MATH SYMBOLS

The table on the next page describes symbols commonly used in mathematics.

Basics you need to know:

- Mathematics use symbols to represent "operations"
- A math "operation" is a process you follow to solve a problem.
 - o some examples are addition, subtraction, division and multiplication
- Symbols are also used in math to represent things such as the properties of numbers.
 - for example the % symbol indicates that a number represents a percentage of another number
 - 25% of 430 = 107.5
 - 107.5 = 25% OF 430



Numeracy



SYMBOL	MEANING	READ AS	EXAMPLE
+	addition	plus	6+4=10
-	subtraction	minus	10-4=6
×	multiplication	times <i>or</i> multiplied by	a = 10 b = 4 a × b = c 10 × 4 = 40
•	multiplication	times or multiplied by	$a \bullet b = c$ $10 \bullet 4 = 40$
*	multiplication	times or multiplied by	a * b = c 10 * 4 = 40
No symbol. The "juxtaposition" (two things placed close together) of the numbers indicates the operation.	multiplication	times or multiplied by	ab = c
/ 	division	divided by	20/4 = 5 $\frac{20}{4} = 5$ $20 \div 4 = 5$
=	equal to	equals	3 + 4 = 7 N = 7
%	percent (out of 100)	percent	65%
:	ratio	to is to	1:1 (1 to 1) 1:100 (1 is to 100)
<	inequality	less than	2<6
>	inequality	greater than	6 > 2
≠	inequality	is not equal to	5≠9
~	square root	square root of <i>or</i> root of	√25 = 5
×	Cross multiplication	Cross (or times)	a = 9; b = 12; c = 3; d = 4 $a = \frac{c}{b} = \frac{c}{d}$ $a \times d = b \times c$ $9 \times 4 = 36$ $12 \times 3 = 36$







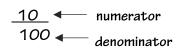
6. PERCENT

A PERCENTAGE IS AN AMOUNT "OUT OF" 100. THIS BOOSTER DESCRIBES STEPS TO CHANGING FRACTIONS TO PERCENTAGES, CHANGING PERCENTAGES TO FRACTIONS AND CHANGING DECIMALS TO PERCENTAGES AND PERCENTAGES TO DECIMALS.



WHAT IS A PERCENTAGE?

A percentage is the numerator (number above the line) of a fraction in which the denominator (number below the line) is 100.



All of the fractions in the table below can be turned into percentages.

10		<u>3½</u>	<u>347</u>	64
20	100	16	599	30

A percentage is "out of" 100. The percentage sign is %.

7 "out of" 100 is already a percentage. It would be written as 7%.

When do you use percentages?

Percentages are used to make comparisons. For example:

- A cell phone is on sale for 20% off (comparing new price to original price)
- GST is 5% (comparing sales tax to price of a good or service)
- You got 80% on your math exam (comparing the number of points you got to the total number possible)
- You tipped your waiter 15% (comparing the amount of the tip to the cost of your meal)





5600

60

How do you change an "out of" fraction to a percentage?

RULE:

To change an "out of" fraction to a percentage, multiply the numerator by 100 and divide by the denominator

As long as you have 2 numbers (an "out of" situation), you can find the percentage. For example, you get 56 "out of" 60 on a test. 56

<u>Step 1</u>: Turn the "out of" statement into a fraction - in this case: 60

<u>Step 2</u>: Multiply the top number by $100.56 \times 100 = 5600$. Now you have:

<u>Step 3:</u> Divide the numerator (5600) by the denominator (60) 5600÷60 = 93.33% or, rounded to the closest whole number, 93%.

How do you change a percentage to an "out of" fraction?

RULE:

To change a percentage to a fraction, place the percentage number over 100 (and reduce if necessary)

If you have a percentage, make it "out of" 100.

Example 1:93% on your math test becomes 93/100

Example 2: 60% on your math test becomes 60/100

How do you reduce fractions?

RULE:

To reduce a fraction, divide the top and bottom number by the highest number that divides into the top and bottom numbers exactly.

Sometimes you may be asked to <u>reduce</u> the fraction.

Reducing a fraction means making it as simple as possible.

For example, you can reduce 60/100 to 3/5 by dividing 60 and 100 by 20.

 $60 \div 20 = 3$

1*00*÷2*0* = 5

20 is the highest number than can be <u>exactly</u> divided into both 60 and 100 so the reduced fraction is 3/5.





How do you change a decimal to a percentage?

Rule:

To change a decimal to a percentage, multiply by 100.

Multiplying a decimal by 100 means you need to move the decimal 2 places to the right. For example, 1.25 as a percentage is $1.25 \times 100 = 125\%$

How do you change a percentage to a decimal?

Rule:

To change a percentage to a decimal, divide by 100.

Dividing a decimal by 100 means you need to move the decimal 2 places to the left. For example, 125% as a decimal is $125 \div 100 = 1.25$





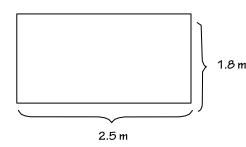


7. PERIMETER

PERIMETER IS THE TOTAL DISTANCE AROUND A TWO-DIMENSIONAL SHAPE. THIS BOOSTER DESCRIBES STEPS TO CALCULATING PERIMETER FOR THREE TWO-DIMENSIONAL SHAPES; RECTANGLE, CIRCLE AND OCTAGON.



CALCULATING THE PERIMETER OF A RECTANGLE



<u>Step 1</u>: State what you know in WORDS.

- Length (L) of this rectangle = 2.5 meters
- Width (W) (might be called height (H)) of this rectangle = 1.8 meters

<u>Step 2</u>: Determine how you will calculate the perimeter. There are 3 options.

- 1. Perimeter of a rectangle = Length + Width + Length + Width
- 2. Perimeter of a rectangle = $2 \times (\text{Length} + \text{Width})$
- 3. Perimeter of a rectangle = $2 \times \text{Length} + 2 \times \text{Width}$

<u>Step 3</u>: Turn the words into a formula.

- 1. P = 2(L + W)
- 2. P = 2L + 2W
- 3. P = L + W + L + W





 $\underline{Step 4}$: Insert the measurements you know into the formula and solve the unknowns.

Option 1	Option 2	Option 3
P = 2 (L + W)	P = 2L + 2W	P = L + W + L + W
P = 2 (2.5 m + 1.8 m)	$P = 2 \times 2.5 \text{m} + 2 \times 1.8 \text{m}$	P=2.5m+1.8m+2.5m+1.8
P = 2 (4.3 m)	P=5m+3.6m	P = 8.6 m
P = 8.6 m	P=8.6m	

 $\underline{Step 5}$: State the answer in a sentence.

The perimeter of the rectangle is 8.6 m (or 860 mm)



CALCULATING THE PERIMETER OF A CIRCLE

The perimeter distance of a circle is called the circumference

Basics you need to know:

- Diameter (d) = $2 \times radius$ (r)
- Radius (r) = $\frac{1}{2}$ the diameter (d x .5)
- There is a measurement called pi
- pi is the ratio of any circle's <u>circumference</u> to its <u>diameter</u>
- pi is written using this symbol π
- The value of $\pi = 3.14$ (approximately)

To calculate circumference:

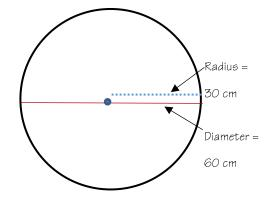
• pixdiameter(d)

OR

• 2 x pi x radius(r)

<u>Step 1</u>: State what you know in WORDS.

- Diameter of this circle = 60 cm
- Radius of this circle = 30 cm
- Pi = 3.14





Numeracy 3

<u>Step 2</u>: Determine how you will calculate the circumference. There are 2 options.

- 1. $pi(\pi) \times diameter(d)$
- 2. $2 \times pi(\pi) \times radius(r)$

<u>Step 3:</u> Turn the words into a formula.

- 1. $C = \pi d$
- 2. $C = 2\pi r$

<u>Step 4:</u> Insert the measurements you know into the formula and solve the unknowns.

Option 1	Option 2
$C = \pi d$	$C = 2 \pi r$
C = 3.14 x 60 cm	$C = 2 \times 3.14 \times 30 \text{ cm}$
C = 188.4 cm	C = 188.4 cm

 $\underline{Step 5}$: State the answer in a sentence.

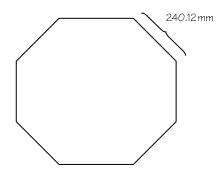
The circumference of the circular window is 188.4 cm

.....



CALCULATING THE PERIMETER OF A REGULAR OCTAGON

An octagon has 8 sides. A <u>regular</u> octagon has <u>8</u> sides that are all the <u>same length</u>.



From the classroom to the workplace Essential Skills matter!





<u>Step 1:</u> State what you know in WORDS.

- There are 8 sides (s) in an octagon
- Each side (s) of this octagon = 240.12 mm

<u>Step 2:</u> Determine how you will calculate the perimeter. There are 2 options.

- 1. Perimeter (P) = $8 \times \text{side measurement}$ (s)
- 2. Perimeter (P) = side(s) + side(s)

<u>Step 3</u>: Turn the words into a formula.

- 1. $P = 8 \times s$
- 2. P=s+s+s+s+s+s+s

<u>Step 4</u>: Insert the measurements you know into the formula and solve the unknowns.

Option 1	Option 2
P=8x5	P==+=+=+=+=+====
P = 8 x 240.12 mm	P = 240.12+240.12+240.12+240.12+240.12+240.12 +240.12+240.12 +240.12+240.12+240.12
P = 1920.96 mm	P = 1920.96 mm

Step 5: State the answer in a sentence.

The perimeter of the octagon is 1920.96 mm







8. ROUNDING

ROUNDED NUMBERS ARE USED WHEN AN APPROXIMATION (ESTIMATION) OF A NUMBER IS NEEDED, RATHER THAN AN EXACT AMOUNT. A ROUNDED NUMBER HAS <u>ABOUT</u> THE SAME VALUE AS THE NUMBER YOU START WITH.

.....



ROUNDING RULES AND HINTS

RULES

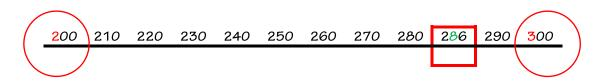
- If the number you are rounding to is followed by a 5, 6, 7, 8, or 9, round the number up.
- If the number you are rounding to is followed by a 0,1,2,3 or 4, round the number down.
- All numbers to the right of the place being rounded will be zeroes.

EXAMPLE

"Round $\underline{286}$ to the nearest hundred". 286 is between $\underline{200}$ and $\underline{300}$.

The 8, following the 2 that is in the hundreds place, means that we must round the number up.

The nearest hundred is 300. (All numbers to the right of the hundreds place become zero so the answer is 300.)



HINTS

- Underline the place (ten, hundred, thousand) you are rounding <u>to</u>. Underlining will help you to keep clear which number is being rounded. $\underline{286}$
- You can check your answer using a number line.







EXAMPLE

Sometimes all that is needed to answer a question is a rounded number. For example, if you have 2456 jellybeans in a jar you can round the number to respond to a question about how many jellybeans you have.

Round 2456 to the nearest hundred.

Underline the $\frac{4}{2}$, as that is in the <u>hundreds place</u>. $2\frac{4}{5}6$.

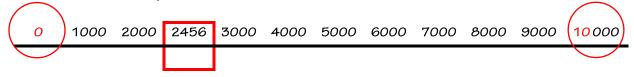
The number, following the 4 is 5 so we know we have to round up. All numbers to the right of the underlined one will be zeroes. 2456 to the nearest hundred – the 4 becomes 5 and the numbers that follow become zeroes. The answer is 2500.

2 4 00	2410	2420	2430	2440	2450	2456	2460	2470	2480	2490	2 <mark>5</mark> 00

Ask yourself how important it is to be accurate and then determine what place you are rounding to. Is it the nearest ten, hundred, thousand, etc.? For example, looking at your 2456 jellybeans. Your friend has asked how many are in the jar.

- 1. Rounded to the nearest ten (2456) it is 2460. (want to give pretty accurate information)
- 2. Rounded to the nearest hundred (2456) it is 2500. (want to be in the ballpark)
- 3. Rounded to the nearest thousand (2456) it is 2000. (want to undersell so don't have to share too much)
- 4. Rounded to the nearest ten thousand (_2456) it is 0. (joking with her O)

(O is the answer is because 2456 falls between O and 10 000, but is closer to zero. Check it on the number line below.)



Note: All the numbers to the right of the places you were rounding to have become zeroes.

From the classroom to the workplace Essential Skills matter!







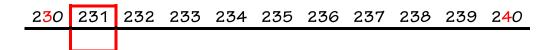
A number line is a great tool for practicing or for checking that a rounding answer is correct.

Example: the instruction to "round \$36.00 to the nearest ten dollars" means you need to decide which multiple of ten 36 is closest to; is it 30 or is it 40?



When you look at the number line above, you see that 36 is closer to 40 than to 30. It is only 4 away from 40, but 6 away from 30. So, rounding \$36. to the nearest ten dollars would make it \$40.

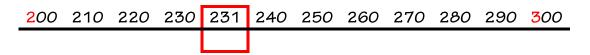
Example: the instruction is to "round 231 to the nearest ten". This means you need to decide which ten is closest to 231; is it 230 or 240?



When you look at the number line above, you see that 231 is closer to 230 than to 240. It is only 1 away from 230 but 9 away from 240. So, rounding 231 to the nearest ten would make it 230.

When rounding to the nearest hundred, you need to decide which hundred the number is closest to.

Example: the instruction is to "round 231 to the nearest hundred". This means you need to decide which multiple of one hundred 231 is closest to; is it 200 or 300?



When you look at the number line above, you see that 231 is closer to 200 than to 300. It is only 31 away from 200 but 69 away from 300. So, rounding 231 to the nearest hundred would make it 200.

From the classroom to the workplace Essential Skills matter!







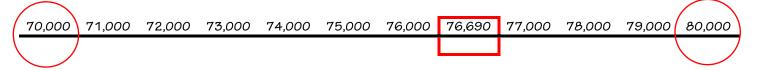
Rounding whole numbers means estimating to the nearest unit - one, ten, hundred, thousand, ten thousand, or other higher power of ten.

When we are rounding whole numbers, we are rounding numbers to the left of the decimal. 8 000 000.0



PLACE	EXAMPLE			
Millions	<mark>8</mark> ,000,000.0			
Hundred thousands	<mark>8</mark> 00,000.0			
Ten thousands	<mark>8</mark> 0,000.0			
Thousands	<mark>8</mark> ,000.0			
Hundreds	<mark>8</mark> 00.0			
Tens	<mark>8</mark> 0.0			
Ones	<mark>8</mark> .0			
	Millions Hundred thousands Ten thousands Thousands Hundreds Tens			

Example: the instruction is to "round \$70,690.00 to the nearest ten thousand". This means you need to decide which multiple often thousand \$76,690.00 is closest to; is it 80,000.00 or 70,000.00?



When you look at the number line above, you see that 76,690 is closer to 80,000 than to 70,000. So, rounding \$76,690.00 to the nearest ten thousand would make it \$80,000.00.

The other way we can decide it by looking at the number to the right of the 7 in the ten thousands place. 7<u>6</u>,690. The number is 6 which tells us that the 7 needs to be rounded up to 8.





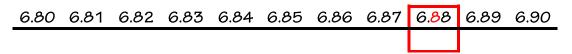
ROUNDING DECIMAL NUMBERS

Rounding decimal numbers means estimating to the nearest unit (one), tenth, hundredth, thousandth, ten thousandth or further smaller power of ten. Otherwise, the steps work in the same way as for whole numbers. One place to the left of the decimal point is the *ones* place. One place to the right of the decimal point is the *tenths* place.



PLACE	EXAMPLE			
Millions	8,000,000.0	ר[
Hundred thousands	800,000.0			
Ten thousands	thousands 80,000.0			
Thousands	8,000.0		Whole numbers	
Hundreds	800.0 80.0			
Tens				
Ones	8.0]]		
Tenths	0.8]]		
Hundredths	0.08			
Thousandths	0.008		Decimal numbers	
Ten thousandths	0.0008			
Hundred thousandths	0.00008			
Millionths	0.000008]]		

Example: the instruction to "round 6.8 to the nearest tenth" means you need to decide which multiple of tenths 6.8 is closest to; is it 6.8 or is it 6.9?



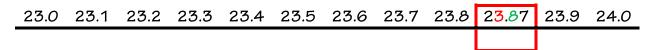
From the number line, and following the steps of underlining and checking the number following the tenths place 6.<u>8</u>8, we can determine that 6.88 would be rounded to 6.9.





Sometimes you will be asked to round decimals to the nearest <u>whole</u> number. This means you must round the number to the ONES place.

Example: the instruction to "round 2<u>3</u>.87 to the nearest whole number" means you need to decide what the closest ONE is; is it 2<u>3</u> or 2<u>4</u>.



The answer is 24, because the 8 following the 3 determines we must round the number 3 up to 4.

Sometimes you will be asked to round to three decimal places or two decimal places. The steps are the same.

- Look to the place that is three to the right of the decimal or two to the right of the decimal
- Underline that place
- Look at the number to the right of the one you are rounding.
 - \circ is it 0, 1, 2, 3, or 4? Round down
 - o ls it 5, 6, 7, 8, or 9? Round up

Example: "round 23.87<u>4</u>809 to three decimal places"

Underline the 4

Look at the number to the right of the one you are rounding.

- \circ is it 0, 1, 2, 3, or 4? Round down
- Is it 5, 6, 7, 8, or 9? Round up

The number is 8 so round up and the answer is 23.875. With decimals, we do not write in all the zeroes to the right, as they just mean there are no numbers in those places.





Rounding up can be confusing when a number moves place value.

Example: "round 2.3<u>9</u>9 to the nearest hundredth"

Underline the 9 in the hundredths place

Look at the number to the right of the one you are rounding. 2.39

2.300

- \circ is it 0, 1, 2, 3, or 4? Round down
- Is it 5, 6, 7, 8, or 9? Round up

The number to the right of the one you are rounding is 9 so you must round up.

<u>9</u> rounds up to 10.

This means that you must put a zero in the place you are rounding to and add one more to the number to the left.

Look at the progression below.

2.390

2.39

2.390 (second 9 becomes a 0 because all numbers to the right of the number being rounded become 0)

< 2.300 (9 in the hundreds place rounds up to 10 – shown as 0)

 2.4 (rounding the 9 to 10 means add 1 to the number to the left so 3 becomes 4)

Remember the rules:

If the number you are rounding to is followed by a 5,6,7,8 or 9, round the number up.

2.399 rounds to 2.400 or 2.4



NUMERACY

Use the table of contents to navigate through this workbook. Track your progress by putting a checkmark beside each topic you complete.

	SECTION AND TOPIC	Pg.	\checkmark
Ansv	ver Key!	14	15
0	Matching Tasks and Skills	147	
1	Important Info About Cookies	149	
2	Cessna	151	
3	Green Hair	153	
4	Maria is a Jet Engine Mechanic	155	
5	Hair Planning	157	
6	Lost in Space	161	
7	High Steel	163	
8	Staying Safe on the Road	167	
9	Sky Scrapers and the Price of Fame	169	
10	Tunnel Trouble	173	
11	Area and Volume	177	
12	Estimation	183	
13	The Right, Right Angle	185	
14	Stories in Blue	189	
15	Apprenticeship by the Numbers	193	







O. MATCHING TASKS AND SKILLS

USE THE ANSWERS BELOW TO CHECK YOUR WORK.

Suggested responses are below You may have thought of more/other essential skills for getting the job done.



Task	Skill(s) Used
Find information to complete the set-up of a new iPhone	RT, DS,DU, TS1 & 5
Apply for a learners' license	RT, DU,W, TS5
Book concert tickets	DU, DS,RT, TS2
Shop for new clothes	N, TS2, OC,
Plan a weekend ski / snowboard trip	TS2, 4, 5, DU, N, RT, DS, WWO, OC
Ask if you can use the car to go skiing	OC, WWO,
Text your coach to say you will be late for practice, why, and how you will catch up	DS, W, TS1 & 4
Arrive at work early to learn the new customer payment system	TS1, 6, 4, CL,N, OC
Use a transit schedule to get to your new job on time	DU, TS1, N, DS







I. IMPORTANT INFO ABOUT COOKIES

USE THE ANSWERS BELOW TO CHECK YOUR WORK.

Complete the table below using the information in the article. (*data analysis level 2*)

Province	2013 population (rounded)	% of pop. who are daily cookie eaters	Actual # of daily cookie eaters
B.C.	4,589,000	33%	1,514,370
New Brunswick	755,800	25%	188,950
Ontario	13,556,200	33%	4,473,546
Saskatchewan	1,105,000	25%	276,250

2.

What is the total amount of sugar in the recipe? (measurement and calculation level 2)

 $2 cups (1\frac{1}{4} + \frac{3}{4})$



How many pounds of butter are in the recipe? Hint: 1 pound = 2 cups (*measurement and calculation level 2*)

1/2 pound



If the baking sheet holds 1 dozen cookies, following the instructions in the recipe, how much cooking time should the baker allow to bake all the cookies? (*measurement and calculation level 2*)

26 - 30 mínutes







2. CESSNA

USE THE ANSWERS BELOW TO CHECK YOUR WORK.

HOW MUCH DOES SPEED COST?						
Aircraft name	Cruise Speed (mph)	Fuel Burn (gph)	Miles per Gallon (mpg)	Fuel Cost per mph (\$/mph)	Aircraft Price	
1970 C-172	125	8.5	14.7	\$0.24	\$35,000	
1970 C-182	160	12.5	12.8	\$0.27	\$67,000	
1970 C-210	175	15	11.7	\$0.30	\$82,000	
1980 C-210	175	15	11.7	\$0.30	\$151,000	



How many more miles per gallon of fuel can the Cessna 182 fly than a 1970 Cessna 210? (*measurement and calculation level 2*)

1.1 mpg

2. Gougeon flew about 5,000 km (approx. 3000 mi). How many gallons of fuel did he need to complete his trip? (measurement and calculation level 2)

234.37 gallons





Toronto to Sudbury is approximately 255 miles. How long would it take to fly to Sudbury in a Cessna 182? Round to 1 decimal place. (*measurement and calculation level 2*)

1.6 hours



How many gallons of fuel would be needed to make the trip from Toronto to Sudbury? Round to the nearest whole number. (*measurement and calculation level 2*)

20 gallons



Fuel for the Toronto to Sudbury trip is estimated to cost \$2.75 a gallon. If that cost were to increase by 3%, how much needs to be budgeted for fuel for a return trip? Round your answer to the nearest \$10, making sure there are sufficient funds for the purchase. (*measurement and calculation level 3*)

Round tríp = 255 mí. x 2 = 510 mí. 510 mí. ÷ 12.8 mpg = 40 gallons of fuel @ 2.75 ea. = \$110.00 110.00 x 3% = \$3.30 110.00 + 3.30 = \$113.30 Rounded to nearest \$10.00 with enough to buy required fuel = \$120.00







3. GREEN HAIR

USE THE ANSWERS BELOW TO CHECK YOUR WORK.

What is the total estimated cost of the recycling, per client? (money math level 2)

\$1.50 + \$3.00 = \$4.50

2. If a typical garbage bag holds about 30 litres of trash, how many litres of trash was the salon sending to the landfill each year, before the recycling program? (*measurement and calculation level 2*)

1 bag x 52 weeks x 30 l = 1560 lítres

3. If the salon is now diverting the maximum amount of waste, how much trash will be sent to the landfill each year? (*measurement and calculation level 2*)

1560 x .05 = 78 lítres







How many garbage bags will be required to send the trash to the landfill? (*measurement and calculation level 1*)

78/30 = 2.6 bags



More salons becoming involved in the project could help to lower recycling costs. If total costs were to reduce by 6%, and that saving was proportionately passed on to the client, what would the new fee per client be for the recycling program? Round your answer to the nearest 5 cents. (*measurement and calculation level 3*)

(\$1.50+\$3.00).06 = 27 \$0.27 × .33 = .08 \$1.50 - .08 = \$1.42

Answer \$1.40







4. MARIA IS A JET ENGINE MECHANIC

USE THE ANSWERS BELOW TO CHECK YOUR WORK.

If Maria walks the perimeter of her work area, how far is that? (measurement and calculation level 2)

The distance is 1575 metres

Calculation: $(109 \times 2) + (48.5 \times 2) \times 5 = 1575$



1

If the average walking speed is about 5km/hour, how long will it take her to walk the perimeter once? Hint: you will need to know how many metres are in a kilometre. (measurement and calculation level 2)

It will take her approx. 18.9 minutes.

Calculation: 5000 m = 60 min. 5000 / 60 = 1575 / x $1575 \times 60 / 5000 = 94,500 / 5000$ 94,500 / 5000 = 18.9





Employers paying for you to continue your education is a terrific benefit and one that can be worth a lot of money. Maria says that, in the 11 years she's worked there, her employer has paid for her to complete two programs.

If the first program cost \$8000 and the second cost \$12500, on average, how much did the company pay each year towards Maria's further education? Round your answer to the nearest dollar.

(money math level 2)

The Company spent an average of \$1,863.63 per year.

Calculation: $(8000 + 12500) \div 11 = $1,863.63$



(measurement and calculation level 3)

The length of your stride



(measurement and calculation level 3)

Distance covered in 10,000 of your steps



(measurement and calculation level 3)

TRIP	Distance in km	# of steps	







5. HAIR PLANNING

USE THE ANSWERS BELOW TO CHECK YOUR WORK.

You need 1 ½ times the standard quantity of Blonde on Blonde for your client's hair. How much of each ingredient do you need to mix? (*measurement and calculation level 2*)

1 ½ scoops blonde on blonde 2 oz. condítioner

2.

1.

You estimate that your client's hair will need to process for 2 ½ time the minimum recommended time for Blonde on Blonde. How long will it need to process? (scheduling budgeting and accounting level 2)

10 x 2.5 = 25 mínutes

APPOINTMENT SCHEDULE						
4:00 PM	4:00 PM 4:15 PM 4:30 PM					
tint [45min]						
4:45 PM 5:00 PM 5:15 PM						
	woman [45mín]					
5:30 PM	5:45 PM	6:00 PM				

3. Based on the schedule above, what time will the stylist finish work? (scheduling, budgeting and accounting level 1)

6:00 PM





4.

The 5:15 PM client arrived 10 minutes late and has requested an extra conditioning treatment that will add 15 minutes to her appointment. What time will the stylist finish work?

(scheduling, budgeting and accounting level 2)

6:25 PM

5. In the Colour Processes chart below, what is the most common ratio of hair colour to developer?

(data analysis level 2)

COLOUR PROCESSES						
Process	Hair Colour	Developer	Timing			
Permanent Colour	2 oz.	2 oz. 20 volume	45 minutes			
Double pigment Permanent colour	2 oz.	1 oz. 40 volume	45 minutes			
Intense colour	1 oz. SHADE + 1 oz. AMPLIFIER	2 oz. 20 volume	45 minutes			
Demi Permanent	1 oz.	1 oz. 20 volume	1 minute – 1 day			
Semi Permanent	1 oz.	1 oz. 10 volume	15 – 20 Minutes			
Toner	1 oz.	1 oz. 10 volume	15 – 20 minutes			
Gloss	2 oz. Colour Gloss		10 – 15 minutes w/Heat			
Glaze	2 oz. Colour Gloss		10 – 15 minutes w/Heat			
Camo Colour	2 oz. Colour Gloss +1 oz. Colour Gloss	3 oz. 10 volume	15 minutes			
High Lift Colour	2 oz.	2 oz. 60 volume	45 minutes			

1 to 1

6.

If the client wants demi-permanent colour to last three weeks, how long should it be left on? (*measurement and calculation level 2*)

21 mínutes





What is the total amount of product required for Camo color?
(measurement and calculation level 1)

6 oz.



It takes 40 minutes once the semi-permanent color process is complete to finish a hair appointment. If the client has to leave by the salon by 3:45 p.m. what is the latest time that the color can be applied?

(scheduling, budgeting and accounting level 2)

2:45 PM







6. LOST IN SPACE

USE THE ANSWERS BELOW TO CHECK YOUR WORK.

NASA lost a \$125M satellite because the teams of scientists building the satellite used different measurement systems and failed to notice errors in conversion. A costly mistake. Use the Measurement Conversions - Metric to Imperial / Imperial to Metric Booster to help you complete the conversions below. Calculate to 2 decimal places.

Convert the measurements below from Imperial to metric. (measurement and calculation level 2)
6 feet to metres = 1.83 m

- 5 míles to kílometres = 8.05 km
- 7.5 yards to metres = 6.86 m
- 2.

Convert the measurements below from metric to Imperial. (*measurement and calculation level 2*)

- 5 centimetres to inches = 1.97 in.
- 23 kilometres to míles = 14.29 mí.
- 13 metres to feet = 42.65 ft.





3. Recalculate the measurements for the items on the materials list so that all are in metric. Round to the closest tenth.

(measurement and calculation level 2)

1	12.5 ft. hose	3.8 m
2	3 m copper tubing	3 m
3	3 pieces of plastic pipe @ 6-in. ea.	3 @ 15.2 cm ea.
4	4 ft. x 8 ft. sheet plywood cut in 17 in. strips	1.2 m x 2.4 m
		43.1 cm stríps
5	1.5 kilos nails	1.5 kílos
6	15.5 square ft. tile	1.4 m ²
7	9 yards outdoor tarp	8.2 m





7. HIGH STEEL



SOME OF THE TALLEST BUILDINGS IN THE WORLD.

	TALLEST BUILDINGS IN THE WORLD					
RANK	Building	COUNTRY	HEIGHT	HEIGHT	FLOORS	COST
	i			m		
1	Burj Khalifa	UAE	2717	828	163	1.63B
2	Shanghai Tower	China	2073	632	128	2.4B
3	Abraj Al-Bait Clock Tower	Saudi Arabia	1971	601	120	14.49B
11	Petronas Towers 1 & 2	Malaysia	1483	452	88	1.65B
31	Empire State Building	USA	1250	381	102	41M
83	Chrysler Building	USA	1047	319	77	2 <i>0</i> M
103	First Canadian Place	Canada	978	298	72	85M (est.)

1.

Assuming all the floors in a building are the same height, calculate the cost per floor of the buildings ranked 1, 2, 31 and 103. Round to the nearest dollar. (scheduling, budgeting and accounting math level 2)

Floor# Cost per floor

- 1 10,000,000
- 2 18,750,000
- 31 401, 961
- 103 1,180, 556








What is the cost per metre to build each of the same buildings? Round to the nearest dollar. (scheduling, budgeting and accounting math level 2)

Floor#	Cost per m
1	1,968,599
2	3,797,468
31	107,612
103	285,235

What would it cost to build the Empire State Building today assuming that, with inflation,
 \$ 1 in 1931 = \$16 in 2016?
 (scheduling budgeting and accounting math level 2)

656,000,000

One of the reasons it became possible to build skyscrapers was because of the use of steel in the construction. Steel beams need to be deep enough to support their length and the weight of any load that will be placed on them. A beam should be about 6 cm deep for every 100 cm in length.










The beams shown below are each about 30.5 cm deep. Rounded to the nearest metre, what is the longest the beams can be and still be strong enough?

(measurement and calculation level 2)




Nearest metre = 5 m

3.

The floor of the building you are working on is 40 m wide. 40 m steel beams are to be placed every 2.4 m across the space. To the nearest whole number, how many beams will be needed? Make a labelled diagram of your answer. (*measurement and calculation level 3*)











8. STAYING SAFE ON THE ROAD

USE THE ANSWERS BELOW TO CHECK YOUR WORK.

Use the data in <u>Safe on the Roads in 2014?</u> and the data tables, to answer the questions below. Round your answers to the nearest whole number.



How many licensed drivers were there in Canada in 2014? (*data analysis level 2, reading level 2*)

23,929,377 = 100% of drivers Calculation: 1,154,574+1,956,245 = 3,110,819(13% of all drivers) 3,110,819/13 = $\times/100$ 311,081,900/13 = 23,929,377

2.

How many collisions resulting in fatalities involved drivers 16-24? (*data analysis level 2, reading level 2*)

400 Calculation: 24% of 1,667 1,667 × .24 = 400

3.

How many collisions resulting in serious injuries involved drivers 16-24? (*data analysis level 2*, *reading level 2*)

28,730 Calculation: 26% of 110,500 110,500 x.26

From the classroom to the workplace Essential Skills matter!





4.

Complete your own survey

(data analysis level 3, digital technology level 2, oral communication 2, critical thinking 3)







9. SKYSCRAPERS AND THE PRICE OF FAME

USE THE ANSWERS BELOW TO CHECK YOUR WORK.

Use the adjusted amounts to complete questions 1, 2, 3 and 4.



How much did each movie make? (*money math level 2*)

1933 \$51M - \$12M = 39M

1976 \$377M - \$100M = 277M

2005 \$681M - \$256M = 425M

2.

How many times the original investment did each take in at the box office? Calculate to two decimal points. (*money math level 3*)

1933 51M ÷ 12M = 4.25 times

1976 377M ÷ 100M = 3.77 times

2005 681M ÷ 256M = 2.66 tímes







What was the percentage return on investment (ROI) for each version? (scheduling budgeting and accounting math level 2)

1933 39÷12 = ×÷100 = 325%

1976 277÷100 = x÷100 = 277%

2005 425÷256 = ×÷100 = 166%



If the 2005 version of King Kong had been made in Canada, what would the cost have been in Canadian dollars? Use the adjusted amount and assume 1 Canadian dollar = .76 of a US dollar.

(scheduling budgeting and accounting math level 2)

256M × 1.24 = \$317,444,000



Using the original values, rounded to the nearest dollar, what was the production cost per minute for each movie?

(scheduling budgeting and accounting math level 2)

1933 672,000÷100 = \$6,720/mínute

1976 24M÷134 = \$179,104/mínute

2005 207M÷187 = \$1,106,952/mínute







According to the film industry, a film needs to make roughly 2 times its production costs to be considered profitable. Using the cost to produce Skull Island and an average ticket price of \$ 11, calculate how many tickets would have to be sold for the film to be profitable. (measurement and calculation level 2)

Answers will vary.

Actual cost = 185M $185M \times 2 = 370M$ $370M \div 11 = 33,636,364$ (33636363.63 rounded) The movie would need to sell 33,636,364 tickets





ANSWER

10. TUNNEL TROUBLE

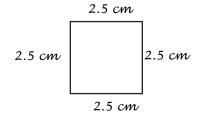
USE THE ANSWERS BELOW TO CHECK YOUR WORK.

Calculate the perimeter of the shapes below



This is an example. Square (Hint: all sides are equal) (measurement and calculation level 2)

Length = 2.5 cm Width = 2.5 cm $P = 2.5 \times 4$ P = 10 cm





Rectangle (measurement and calculation level 2)

Length = 3 mWidth = 9 cm

Convert m to cm $P = (300 \times 2) + (9 \text{ cm} \times 2)$ P = 618 cm or 6.18 m

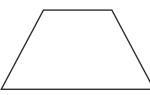






Trapezoid (Hint: only 1 side length is given, so they must be equal) (measurement and calculation level 3)

Side = 1.2 m (120 cm) Big base = 2 x side Small base = 76 cm

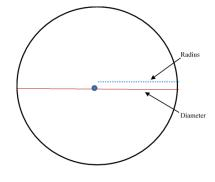


Convert m to cm or cm to m P = (120 cm x 2) + (240+76)OR P = (1.2 m x 2) + (2.4 m + .76 m) P = 556 cm or 5.56 m



Circle (Hint: $C = \pi d$ or $C = 2\pi r$) (measurement and calculation level 2)


Radius = 35 cmC = $2 \times (3.14 \times 35)$ OR C = 3.14×70 C = 219.8



5.

Circle (Hint: 1 yard = 36 in.) (measurement and calculation level 2)

Diameter = 4 yards less 2 in C = $(4 \times 36 \text{ in.} - 2 \text{ in.}) \times 3.14$ C = 445.88 in.



From the classroom to the workplace Essential Skills matter!

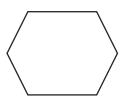




Hexagon (Hint: in a regular hexagon, the 6 sides are equal) (measurement and calculation level 2)

6.

P = 12 mm × 6 P = 72 mm





If the tunnel opening is square and one side is 4.2 metres, and you need an added 36 cm of clearance on each side, what is the maximum radius of a round train going through the tunnel? (*measurement and calculation level 3*) External $P = 4.2 m \times 4 = 16.8 m$

Internal P = $(4.2 \text{ m} \cdot .36 \text{ m}) \times 4$ Internal P = $3.84 \times 4 = 15.36 \text{ m}$ r = $d \times .5$ r = $3.84 \times .5$ r = 1.92 m



Make a scale diagram of your answer for question 7. Use the scale 1 cm = .5 m. (*measurement and calculation level 3*)

Answer is on the next page



Measure the perimeter of your room. Make a scale diagram of the room. Use the scale 2 cm = 1 m.

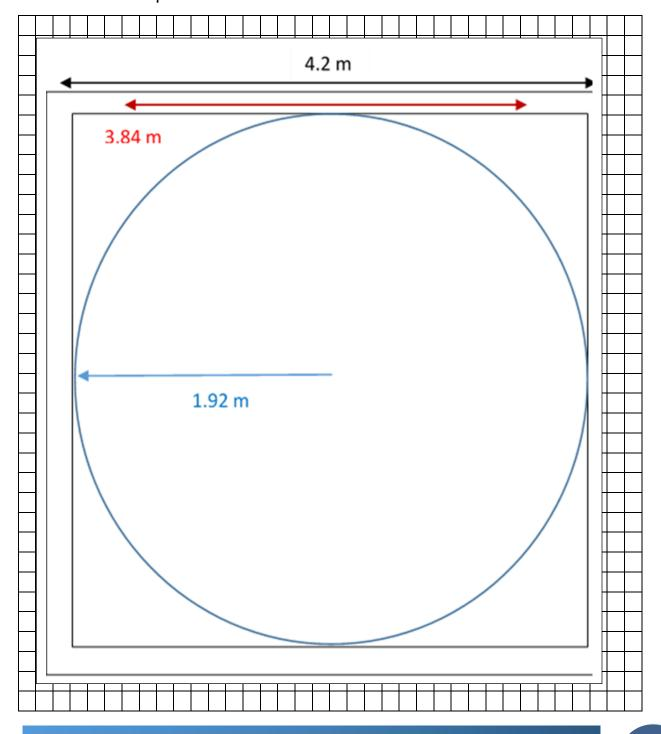
(measurement and calculation level 3)





Answers to question 8

- 4.2 $m = \sim 32.8$ squares width and height
- 3.84 m = \sim 31.8 squares width and height
- 1.92 m = ~ 16 squares



From the classroom to the workplace Essential Skills matter!







II. AREA AND VOLUME

USE THE ANSWERS BELOW TO CHECK YOUR WORK.

AREA

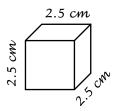
Area of squares and rectangles is calculated as length (I) x width (w). The answer is described in square units – cm², ft.², etc.

Calculate the area of each of the shapes below. Remember to show the units in your answer. Round to two decimal places.



The square is done for you, as an example. (measurement and calculation level 2)

Length = 2.5 cmWidth = 2.5 cmA = 2.5×2.5 A = 6.25 cm





Calculate the area of the rectangle. (measurement and calculation level 2)

Length = 3 ft.Width = 1 ft.A = 3 ft.^{2}










Len	gth =	= 3	m
Wid	th =	9	ст
A =	270	20	ст²
A =	27	т	3



Area of a circle is calculated as pix radius squared. Remember, pi = 3.14 and radius is half of diameter. The answer is described in square units – cm^2 , ft.², etc.


Radius = 35 cmA = $3.14 (35 \times 35)$ A = 3846.5 cm^{2}





Calculate the area of the circle. Show your answer in inches and in feet. (measurement and calculation level 2)

Diameter = 4 yards less 2 in. d= $4 \times 36 \cdot 2 = 142$ A = $3.14(142 \text{ in.}/2 \times 142 \text{ in.}/2)$ A = $3.14(71 \text{ in.} \times 71 \text{ in.})$ A = $15,828.74 \text{ in.}^2$ A = $15,828.74 \text{ in.}^2$ A = 1319.06 ft.^2



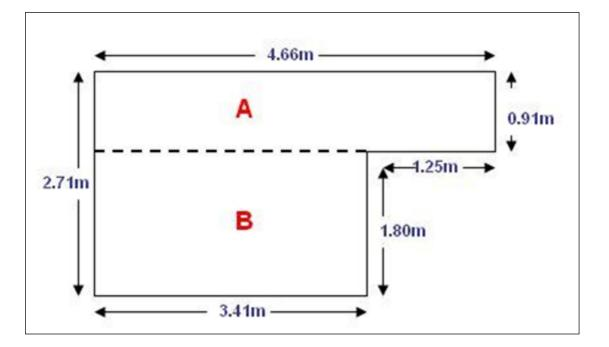


6.



Calculate the total area of the floor in the room shown below. Round to two decimal places. *(measurement and calculation level 2)*

 $A = (4.66 \text{ m} \times .91 \text{ m}) + (3.41 \text{ m} \times 1.8 \text{ m})$ $A = 4.24 \text{ m}^2 + 6.14 \text{ m}^2$ $A = 10.38 \text{ m}^2$



The tile setter needs to lay a subfloor in the room above, before tiling.

The plywood comes in 4 ft. x 8 ft. sheets. How many full sheets of plywood need to be purchased to complete the job? (*Hint: 1 m² is equal to about 10.76 ft.*²) (*measurement and calculation level 3*)

Plywood 4 ft. x 8 ft. = 32 ft.² 10.38 m² = ? ft.² 10.38 m² = 10.38 m² x 10.76 ft.² 10.38 m² = 111.69 ft.² sheets of plywood required = 111.69 ft.² / 32 ft.² sheets of plywood required = 4 full sheets



Numeracy 3

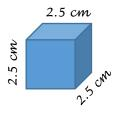
VOLUME

Calculate the volume of each of the shapes below. Answers should be described in cubed units – cm³, ft.³, etc. Remember to show the units in your answer.



Calculate the volume of the cube. (regular polyhedron with 6 equal faces) Cube is done for you as an example. (measurement and calculation level 2)

Length = 2.5 cm Width = 2.5 cm Height = 2.5 cm $V = 2.5 \times 2.5 \times 2.5$ V = 15.63 cm



Calculate the volume of the rectangular prism (This is a regular polyhedron also called a cuboid. It has 6 faces that are rectangles) (measurement and calculation level 2)

Length = 3 ft. Width = 1 ft. Height = 1.5 ft. V = 4.5 ft.³





Calculate the volume of the rectangular prism (This is a regular polyhedron also called a cuboid. It has 6 faces that are rectangles) Show your answer in cm and m. *(measurement and calculation level 2)*

Length = 3 mWidth = 9 cmHeight = 9 cmV = $24,300 cm^{3}$ V = $.0243 m^{3}$








Calculate the volume of the cylinder. (This is a 3-dimensional shape with curves) (measurement and calculation level 2)

Radius = 35 cm V = 3.14 (35x35) x 70 V = 269,255 cm³





Calculate the volume of the cylinder (This is a 3-dimensional shape with curves) (*measurement and calculation level 2*)

```
diameter = 4 yards less 2 in.

d = 142 in.

height = 2.5 ft.


h = 30 in.

r = \frac{1}{2} d

r = 71 in.

V = 3.14(71 \times 71)30

V = 474,862.2 yd.<sup>3</sup>
```







6.

The landscape technician needs to mix 180 ml of liquid fertilizer concentrate into 4 litres of water. What is the volume of the bucket below? Show your answer in litres. (*Hint: 1 cubic millilitre is one-millionth of a litre.*) Is the bucket large enough to hold the mixture? (*measurement and calculation level 3*)

 $V = \pi r^2 x h$

 $V = 3.14(100 \times 100)140$ $V = 4,396,000 \text{ mm}^{3}$ $V = 4.396 \text{ L}^{3}$

Yes the bucket is large enough. It needs to have total capacity of at least 4.18 litres (4,000,180 mm) and it is almost 4.4. litres.









12. ESTIMATION

USE THE ANSWERS BELOW TO CHECK YOUR WORK.

Follow the instructions to round each of the numbers described in the table below. (*estimation level 1*)

Question	Answer
103 to the nearest 10	100
103 to the nearest 100	100
279 to the nearest 100	300
84 to the nearest ten	80
8.4 to the nearest whole number	8
17.82 to the nearest 10	20

2.

How long does it take?

(estimation level 1, measurement and calculation 1, data analysis 1)

Self scored



Using the Permit Plan on the next page, provide your best estimate for each of the questions in the table below. Round to the nearest whole numbers. Write your estimates in Column 1 in the table. (*Hint: New walls also need drywall.*) (estimation level 2)

Next calculate the answers using the actual figures in the plan. Compare them to your estimate. Were you close? (measurement and calculation level 2)



Numeracy



2% is a typical margin for error in a construction job. That is, budgets are built assuming that actual figures will be either 2% above or 2% below the final calculations. Calculate the percentage margin of error between your estimates and the actuals and enter that number in Column 3. Use + to indicate if your estimate was higher than the actual and – if it was below. Were you close?

(data analysis level 1, measurement and calculation level 2)

	Column 1 ESTIMATE	Column 2 ACTUAL	Column 3 % DIFFERENCE
Approximately how big is the bathroom?	60 sq. ft. or about 1/6 of the total space	60.99 sq. ft.	- 0.1%
Approximately how many feet of wall need drywall?	78 ft. (21+22+6+10+ 3+6)	77.66 ft. (20.94+22.08+6.48+ 9.58+9.58+2.5+6.5)	+ 1%
Approximately how many square feet is the lounge area?	227 sq. ft.	226.6 sq. ft.	+ 0.2%
Approximately what percentage of the perimeter will be new wall?	60%	$\mathcal{P} = (22.08 \times 2) + (20.94 \times 2)$ $\mathcal{P} = 86.04 \text{ ft}$ $\mathcal{P} \text{ new wall: } 20.94 + 22.08 + 6.48 = 49.5 \text{ ft}$ $49.5 \div 86.04 = 57\%$	+1

POSSIBLE ANSWERS







Pythagorean Theorem *In a right angle triangle, the length of the hypotenuse (side c)² is equal to the sum of (side a)² and (side b)².* It's usually written as

a²+b²=c²

Find the value of X in the following right triangles using the Pythagorean Theorem. Round your final answers to one decimal point. Show your calculations. Remember to show the units in your answer.

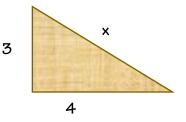
1.

(measurement and calculation level 2)

a = 3 cm

$$a^{2} = 9 cm^{2}$$

b = 4 cm
 $b^{2} = 16 cm^{2}$
 $9 cm^{2} + 16 cm^{2} = 25 cm^{2}$
 $C^{2} = 25 cm^{2}$
 $c = 5 cm$







2.

(measurement and calculation level 2)

$$a = x$$

$$b = 4 \text{ ft.}$$

$$b^{2} = 16 \text{ ft.}^{2}$$

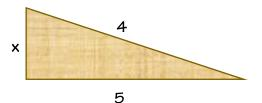
$$c = 5 \text{ ft.}$$

$$c^{2} = 25 \text{ ft.}^{2}$$

$$a^{2} = 25 \text{ ft.}^{2} - 16 \text{ ft.}^{2}$$

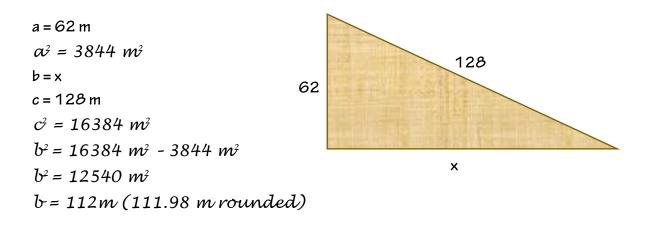
$$a^{2} = 9 \text{ ft.}^{2}$$

$$a = 3 \text{ ft.}$$



3.

(measurement and calculation level 2)



Find the value of x, y or r in the following right triangles using the Pythagorean Theorem. Round your final answers to one decimal point. Write the measurements on the triangle sides.







(measurement and calculation level 2)

$$x = 8 \text{ cm}$$

 $x^2 = 64 \text{ cm}^2$
 $y = 5 \text{ cm}$
 $y^2 = 25 \text{ cm}^2$
 $64 + 25 = r^2$
 $r^2 = 93 \text{ cm}^2$
 $r = 9.6 \text{ cm} (9.64 \text{ rounded})$



(measurement and calculation level 2)

$$x = ?$$

$$y = 3 m$$

$$y^{2} = 9 m^{2}$$

$$r = 10 m$$

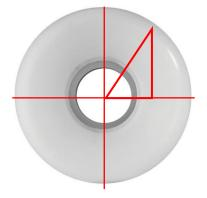
$$r^{2} = 100 m^{2}$$


$$x^{2} + 9 m^{2} = 100 m^{2}$$

$$x^{2} = 100 m^{2} - 9 m^{2}$$

$$x^{2} = 91 m^{2}$$

$$x = 9.5 m (9.53 rounded)$$











(measurement and calculation level 2)

$$x = 12.5$$

$$x^{2} = 156.25$$

$$y = ?$$

$$r = 18.5$$

$$r^{2} = 342.25$$

$$156.25 + y^{2} = 342.25$$

$$y^{2} = 342.25 - 156.25$$

$$y^{2} = 186$$

$$y = 13.6 (13.63 rounded)$$









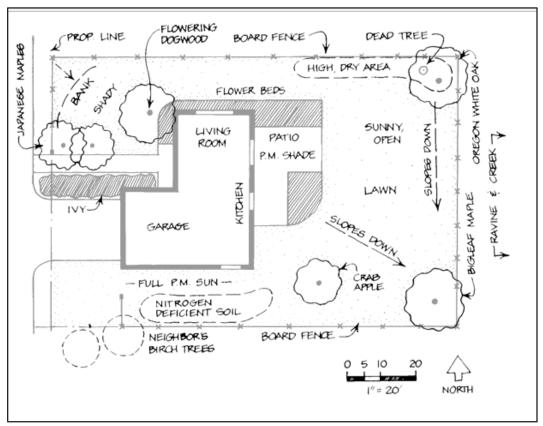
14. STORIES IN BLUE

USE THE ANSWERS BELOW TO CHECK YOUR WORK.

Landscape gardeners use blueprints to plan out the gardens they are creating to be sure they turn out as expected and to help with explaining their ideas to clients.

Look at the blueprint of the garden below and answer the questions that follow, then checkout the profile for landscape gardeners.

http://www.jobbank.gc.ca/es_view_profile-eng.do?prof_id=129&lang=eng



http://wdfw.wa.gov/living/landscaping/







Estimate the dimensions of the lot in Imperial and metric. Round metric to two decimal points.

(estimation level 2, measurement and calculation level 2, reading text level 2)

Estimates should be or be close to:

100 ft. x 40 ft. 30.48 m x 12.19 m

2.

How many trees are on the property? (measurement and calculation level 1, reading text level 1)

6



In metres, approximately how far from the edge of the property is the left side of the garage? (*estimation level 2, measurement and calculation level 2, reading text level 2*)

Estimates should be or be close to:

6.10

From the classroom to the workplace Essential Skills matter!

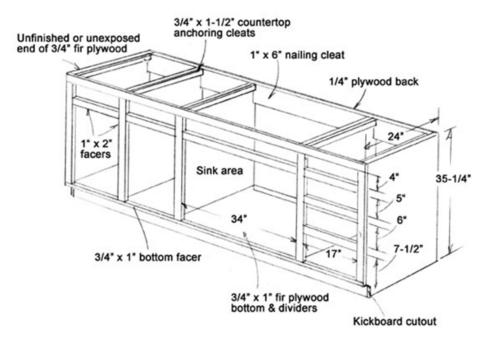


Numeracy



Cabinetmakers use blueprints to construct or repair things they work on such as kitchen cabinets, windows and window frames, and all types of furniture. Accuracy is very important in the work they do; they regularly need to fit small parts and sub-assemblies together, to precisely make and install cupboards and cases and to operate woodworking machines to cut and form parts.

Look at the blueprint below and answer the questions that follow.



http://extremehowto.com/cabinet-building-basics-for-diyers

What are the dimensions of the bottom facer? Estimate its length in inches. (estimation level 2, reading text level 2)

¾ ín. x 1 ín.

Length will be about 85 in. 34 in. + 17 in. x 3



If the two sections on the left are as wide as the fourth section, what is the approximate width of the object?

(measurement and calculation level 2, reading text level 2)





About 85 ín.



If the bottom facers are sold in 36" lengths, how many are required?

(measurement and calculation level 2, reading text level 2)

three







15. APPRENTICESHIP BY THE NUMBERS

USE THE ANSWERS BELOW TO CHECK YOUR WORK.

	2010	2012	2014
REGISTRATIONS	NUMBER		
Total - major trade groups	430,452	444,672	451,140
Automotive service	45,870	41,826	42,225
Carpenters	51,516	49,218	45,915
Early childhood educators and assistants	7,974	8,118	7,623
Electricians	66,120	67,023	70,851
Electronics and instrumentation ²	6,087	6,066	7,314
Exterior finishing	14,184	13,710	13,695
Food service	18,708	20,856	21,210
Hairstylists and estheticians	20,259	19,392	17,543
Heavy duty equipment mechanics	12,429	13,914	15,653
Heavy equipment and crane operators	11,769	13,251	14,793
Interior finishing	18,327	18,111	18,38
Landscape and horticulture technicians and specialists	3,198	4,074	4,66
Machinists	10,641	9,579	9,240
Metal workers (other)	8,637	10,059	12,32
Millwrights	12,036	12,255	12,549
Oil and gas well drillers, servicers, testers and related workers	5,244	4,731	4,223
Plumbers, pipefitters and steamfitters ³	44,835	45,774	45,16
Refrigeration and air conditioning mechanics	7,779	8,103	8,334
Sheet metal workers	8,751	8,445	8,358
User support technicians	19,605	26,481	21,30
Welders	16,650	18,738	21,37
Other major trade groups ¹	10,881	14,775	17,16
Notes:	,	,	
Totals may not add up because of rounding. The major trade groups referenced in this table a Occupation Classification (NOC).	are a special group	ping created from the	e National

Registered apprenticeship training, by major trade group

Occupation Classification (NOC).

Source: Statistics Canada, CANSIM table 477-0053.

Last modified: 2016-09-08.





Which trade had the largest number of registrations in 2010, 2012 and 2014? *(data analysis level 2, reading text level 2)*

electricians



Which trade had the greatest increase in number of registrations from 2010 to 2014? *(data analysis level 2, reading text level 3)*

electricians



Which trade saw the greatest decrease in registrations between 2010 and 2014? (*data analysis level 2, reading text level 3*)

carpenters

In what year were machinist registrations at their highest?



(data analysis level 1, reading text level 1)

2010



In what year were exterior finishing registrations at their highest? (*data analysis level 1, reading text level 1*)

2010



Which trade had the greatest number of registrations in 2012? (*data analysis level 1, reading text level 1*)

electricians

What was the numerical difference in plumber registrations between 2010 and 2012?



(measurement and calculation level 1, reading text level 1)

+939





8.

What was the percentage difference in plumber registrations between 2010 and 2012? (measurement and calculation level 2, reading text level 2)

2.1%

9.

The trades are listed in alphabetical order in the table. If they were listed by highest number of registrations in 2014, what would the top three trade groups be? (*data analysis level 2, reading text level 2*)

Electrician Carpenter Automotive service

10.

Calculate question 9 for the year 2010. (data analysis level 2, reading text level 2)

Electrician Carpenter Automotive service



In your opinion, what reason(s) can you think of for the change in the number of welder registrations between 2010 and 2014? Describe how you would prove your opinion. (*data analysis level 3, critical thinking level 2, writing level 2*)

Welders are needed in almost every industry. Currently there is an increase in demand in manufacturing, shipbuilding, mining etc. These industries all need welders so more jobs available for trained welders. Welders can't be replaces by automation. Can support opinions by researching online. Sites such as www.gowelding.org have good information as does the job bank www.jobbank.gc.ca








In your opinion, what reason(s) can you think of for the change in the number of oil and gas worker registrations between 2010 and 2012? Describe how you would prove your opinion. (*data analysis level 3, critical thinking level 2, writing level 2*)

Global drop in the oil and gas industry due to oversupply. Decrease in available work in Canada - especially in drilling new wells and in the oil sands developments. Lack of pipelines to move oil to market.

Check stats on drilling activity and jobs by using websites such as: www.careersinoilandgas.com



NUMERACY

Use the table of contents to navigate through this workbook. Track your progress by putting a checkmark beside each topic you complete.

	SECTION AND TOPIC		\checkmark
ESA	ES Assessment!		97
1	1 Numeracy Skill Testing Questions		
2	Numeracy Skill Testing Questions – Answer key	211	





NUMERACY SKILL TESTING QUESTIONS

TRY THE 18 QUESTIONS BELOW THEN TURN TO THE ANSWER KEY TO SEE HOW WELL YOU DID.

Numeracy

1.

You want to arrive at the movie theatre at 7:20 pm. It takes about 15 to 17 minutes to walk to the theatre. At approximately what time should you leave home?

- a) 7:00 pm
- b) 7:05 pm
- c) 7:10 pm



The total length of the bolt is 24 mm. What is the length of the bolt screw head?



- a) 10 mm
- b) 5 mm
- c) 6 mm





3.

You want to buy eight iTunes songs from three albums (a total of 24 songs). If each song costs \$0.99 and each album costs \$9.99, which option is less expensive?



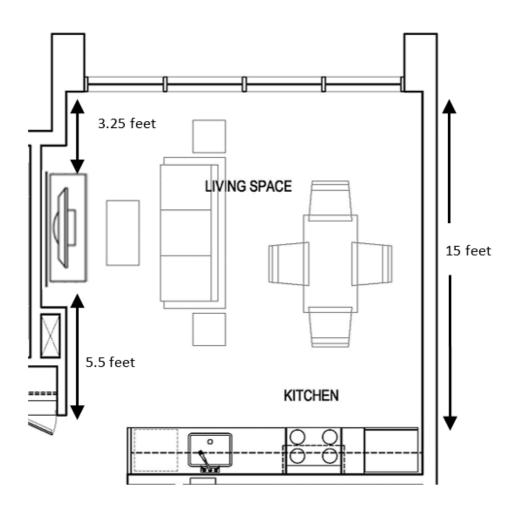
- a) Buying the 3 albums
- b) Buying the songs individually
- c) Buying 2 albums and 8 songs







Your family is going to install a new entertainment unit with TV and games console. What is the length of the entertainment unit?



- a) 6.25 feet
- b) 8.75 feet
- c) 7 feet







How much money would you save by buying a student weekly pass, instead of individual tickets? You need two tickets a day, five days a week.

Student Transit Pricing			
each ticket \$2.25			
weekly pass	\$10.25		

- a) \$12.25
- b) \$8.25
- c) \$5.50



What is the volume of the aquarium?



- a) 8ft.
- b) 9m3
- c) 18 m2







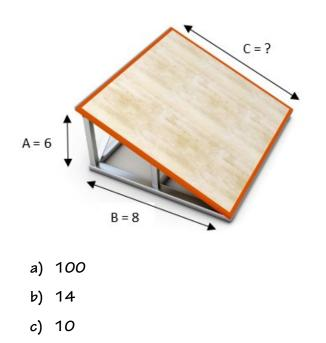
The car you are saving to buy costs \$5 000. How many more weeks do you still need to save?



- a) 7 weeks
- b) 8 weeks
- c) 9 weeks



If $A^2 + B^2 = C^2$, what is the length of C for the skateboard ramp?

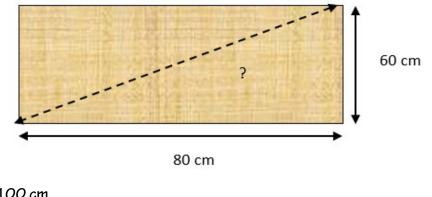








You are building a small work table. What should the diagonal distance across the table be if the table is square (90°)?



- a) 100 cm
- b) 140 cm
- c) 143 cm



What is the average number of visitors in the afternoons to the temporary trade exhibit for the week?

		Visitors
Mon	AM	16
	PM	11
Tues	AM	21
	PM	14
Wed	AM	13
	PM	16
Thur	AM	17
	PM	13
Fri	AM	18
	PM	21

- a) 15
- b) 16
- c) 17



11



How many millilitres (ml) of liquid in total are required for the Risotto recipe?



- a) 875
- b) 3½
- c) 800



You must share your data plan with your sister, who uses more data than you do. Which company has the best data plan for dollar value?

Carrier	Kall-me	Chime	Arrow
Data Included	1 GB (shareable)	1 GB	1 GB (sharable)
Additional Data Usage Rate	5¢ per MB	\$10 per 500 MB	\$5 per 100 MB for the first 1500 MB, 5¢ per MB thereafter

- a) Kall-me
- b) Chime
- c) Arrow







Concrete is purchased by volume. Volume is calculated as length x width x height (depth). How much concrete needs to be ordered for a pad that is $10 \text{ m} \times 7 \text{ m} \times 10 \text{ cm}$?

- a) $700 \, \text{cm}^3$
- b) 7 m³
- c) 7000 cm³



A client with long hair will require a double batch of colour. In total, how many millilitres of formulas 2 and 3 need to be mixed?

How to Create the Brown/Blonde combo Bronde

(Bronde is a term sometimes used to describe clients that want to be blonde, but not too blonde.) To create a formula for a client with hair colour at existing level 7:

- Formula 1: Crisp Professional Cream Color 9/A 1 full scoop + 20 volume developer
- Formula 2: Crisp Kaleidoscope Bleach (Beige) 100 ml + 30 volume developer
- Formula 3: Crisp Color Sheen 8N 75 ml + 10 volume developer

Foil in formula 1 and 2 and apply formula 3 in between the packets on all remaining strands of hair.

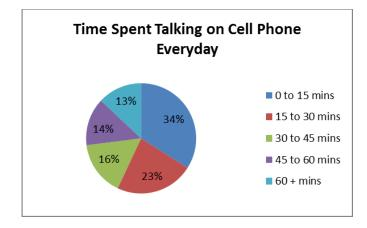
- a) 40
- b) 215
- c) 350







What percentage of teens spend between 30 and 60 minutes a day talking on their cell phone?



- a) 30%
- b) 14 to 16%
- c) 39%



How many teeth per inch should there be in a hacksaw blade used to cut copper pipe?

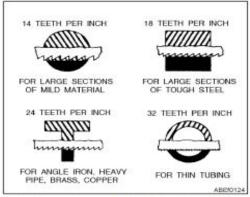


Figure 1-14.—Selecting the proper hacksaw blade.

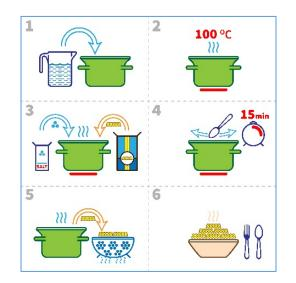
- a) 32
- b) 18
- c) 24

From the classroom to the workplace Essential Skills matter!





How many ingredients are required to make this pasta?



- a) 2
- b) 3
- c) 4



The shows at the Inventor Fair that you want to see are Robotics and Drone Wars. You also want to attend a speaker session about cars. Look at the schedule. In which order do you attend your shows?

Inventor Fair Schedule: Saturday				
	Main Stage	Performances	Speakers	
11 am	Robotics	Drone Wars	John Feris,	
			airplane maker	
12 pm	Virtual Bike	Power Racing	David Kelly,	
			vehicle pioneer	
1 pm	Light and Sound	Swap Your	Megan Yates,	
		Collectibles	techie	
2 pm	Robotics	Lost in Space	Emily Gomez,	
			robo designer	
3 pm	Life Size Rabbit	Hardware	Joe Lam,	
	Тгар	Phenomenon	Cool Devices	
4 pm	Cool Tools	Totally Electric	Tim Collins,	
			rocket hobbyist	





- a) Robotics, Drone Wars, David Kelly
- b) Drone Wars, Megan Yates, Robotics
- c) Drone Wars, David Kelly, Robotics







NUMERACY

SKILL TESTING QUESTIONS

ANSWER KEY

HOW DID YOU DO ON THE 18 QUESTIONS?

You want to arrive at the movie theatre at 7:20 pm. It takes about 15 to 17

You want to arrive at the movie theatre at 7:20 pm. It takes about 15 to 17 minutes to walk to the theatre. At approximately what time should you leave home?

a) 7:00 pm

Estimation – Level 1



The total length of the bolt is 24 mm. What is the length of the bolt screw head?

c) 6 mm

Measurement and Calculation – Level 2



You want to buy eight iTunes songs from three albums (a total of 24 songs). If each song costs \$0.99 and each album costs \$9.99, which option is less expensive?

b) Buying the songs individually

Money Math - Level 2



Your family is going to install a new entertainment unit with TV and games console. What is the length of the entertainment unit?

a) 6.25 feet

Measurement and Calculation - Level 2







How much money would you save by buying a student weekly pass, instead of individual tickets? You need two tickets a day, five days a week.

a)\$12.25

Money Math - Level 2



What is the volume of the aquarium?

b) 9 m^3 (Hint: volume is always in cubed (³) dimensions)

Measurement and Calculation - Level 3



The car you are saving to buy costs \$5 000. How many more weeks do you still need to save?

b) 8 weeks

Scheduling and Budgeting – Level 2



If A2 + B2 = C2, what is the length of C for the skateboard ramp?

c) 10

Measurement and Calculation – Level 2



You are building a small work table. What should the diagonal distance across the table be if the table is square (90°)?

a)100 cm

Measurement and Calculation - Level 2



What is the average number of visitors in the afternoons to the temporary trade exhibit for the week?

a)15

Data Analysis – Level 2

From the classroom to the workplace Essential Skills matter!





11.

How many millilitres (ml) of liquid in total are required for the Risotto recipe?

a)875

Measurement and Calculation – Level 1

12.

You must share your data plan with your sister, who uses more data than you do. Which company has the best data plan for dollar value?

a)Kall-me

Scheduling and Budgeting – Level 2



Concrete is purchased by volume. Volume is calculated as length x width x height (depth). How much concrete needs to be ordered for a pad that is $10 \text{ m} \times 7 \text{ m} \times 10 \text{ cm}$?

b) 7 m3

Measurement and Calculation – Level 2



A client with long hair will require a double batch of colour. In total, how many millilitres of formulas 2 and 3 need to be mixed?

c) 350

Measurement and Calculation - Level 2



What percentage of teens spend between 30 and 60 minutes a day talking on their cell phone?

c) 30%

Data analysis – Level 1



How many teeth per inch should there be in a hacksaw blade used to cut copper pipe?





c) 24

Measurement and Calculation – Level 1



How many ingredients are required to make this pasta?

b) 3

Measurement and Calculation – Level 1



The shows at the Inventor Fair that you want to see are Robotics and Drone Wars. You also want to attend a speaker session about cars. Look at the schedule. In which order do you attend your shows?

c) Drone Wars, David Kelly, Robotics

Scheduling and Budgeting – Level 3

How did you do? Enter the number of answers, in each level, that you got correct.

NUMERACY			
Type of Numeracy	Level 1 /5	Level 2 /11	Level 3 /2
Measurement & Calc.			
Money Math			
Data Analysis			
Sched & Budgeting			
Estimation			

80 – 100% correct – skills may be in upper Level 2 and might be quite quickly improved to Level 3, with practice.

60 – 80% correct – skills may be in low to mid-level 2. They need to be improved, but some of the basics are likely in place and so it might be possible to improve reasonably quickly.

<60% - skills could definitely use some practice.